

NUCLEAR DATA SERVICES

DOCUMENTATION SERIES OF THE IAEA NUCLEAR DATA SECTION

EXFOR Formats Manual

last revision edited by

Naohiko Otuka IAEA Nuclear Data Section, Vienna, Austria

on behalf of the International Network of Nuclear Reaction Data Centres

June 2022

Note:

The IAEA-NDS-reports should not be considered as formal publications. When a nuclear data library is sent out by the IAEA Nuclear Data Section, it will be accompanied by an IAEA-NDS-report which should give the data user all necessary documentation on contents, format and origin of the data library.

IAEA-NDS-reports are updated whenever there is additional information of relevance to the users of the data library.

For citations care should be taken that credit is given to the author of the data library and/or to the data centre which issued the data library. The editor of the IAEA-NDS-report is usually not the author of the data library.

Neither the originator of the data libraries nor the IAEA assume any liability for their correctness or for any damages resulting from their use.

96/11

Citation guideline:

When quoting EXFOR data in a publication this should be done in the following way:

A.B. Author *et al.*, J. Nucl. Phys. **12** (1979) 345 (EXFOR A0123.012)

EXFOR Formats Manual

last revision edited by

Naohiko Otuka IAEA Nuclear Data Section, Vienna, Austria

on behalf of the International Network of Nuclear Reaction Data Centres

Abstract

EXFOR is the exchange format for the transmission of experimental nuclear reaction data between national and international nuclear data centres for the benefit of nuclear data users in all countries. This report contains the agreed coding rules and a description of the format.

PREFACE

EXFOR is the database for experimental nuclear reaction data maintained by the International Network of Nuclear Reaction Data Centres (NRDC) co-ordinated by the IAEA Nuclear Data Section. This manual describes the EXFOR exchange format to be used by EXFOR compilers and software developers.

The various aspects of the EXFOR system are described in the following documents:

Name	Report code	Topics	Intended readership
EXFOR Formats	IAEA-NDS-207	Description of	Compilers, software
Manual		EXFOR exchange	developers
		formats	
LEXFOR	IAEA-NDS-208	Quantity definitions	Compilers
		and compilation	
		guidelines	
EXFOR/CINDA	IAEA-NDS-213	Description of	Compilers, software
Dictionary Manual		dictionary formats	developers
NRDC Protocol	IAEA-NDS-215	Procedures for	Compilers, centre
		EXFOR exchange	heads
		between NRDC	
		centres	
NRDC Network	INDC(NDS)-401	Scope of activities	Centre heads
Document		and cooperation of	
		NRDC centres	
EXFOR Basics	IAEA-NDS-206	Explanation of basic	EXFOR users
Manual		formats	

How to use this manual

This manual serves two purposes: it may be used textbook-like as an introduction to the newcomer, and it serves as the format reference manual for compilers and software developers. It is strongly recommended to any newcomer to EXFOR to first take a little time to browse through the complete manual (this will save much time later during the compilation work), and then have it at hand as a reference manual whenever compilation or software development work is to be done.

Acknowledgements

The EXFOR Manual was originally written by Hans D. Lemmel of the IAEA Nuclear Data Section and subsequently rewritten and reorganized by Victoria McLane of the National Nuclear Data Center, Brookhaven National Laboratory, who was the editor of many later revisions, which included contributions also of other members of the Nuclear Reaction Data Centres Network.

For the present edition, special thanks go to Naohiko Otsuka from the Japan Nuclear Reaction Data Centre at Hokkaido University and to Sophiya Taova from the Center of Nuclear Physics Data, Sarov, Russia, who pointed out a number of typographical and editorial shortcomings in the previous edition.

O.S., February 2008

This edition was prepared based on discussion and agreements until the NRDC 2010 Meeting (Sapporo, Japan). The editor would like to thank Otto Schwerer, Emmeric Dupont, Victoria McLane, Svetlana Dunaeva and other NRDC members for their comments.

O.N., September 2010

This edition was prepared based on discussions and agreements until the NRDC 2015 meeting (Vienna, Austria). The editor would like to thank Naohiko Otsuka (IAEA Nuclear Data Section) for his support and many inputs to this revision. Appendix B (Covariance Data Format) was written by Viktor Zerkin and supplemented with complete coding examples by Naohiko Otsuka.

O.S., August 2015

This edition was prepared based on discussion and agreement until the NRDC 2022 meeting (Vienna, Austria). The editor would like to thank NRDC members, in particular Otto Schwerer, Nicolas Soppera, Svetlana Dunaeva, Valentina Semkova, Marina Mikhailkukova and Olena Gritzay for their contributions and comments.

O.N., June 2022

Revision History (2001-)

Rev. 2022/06	EXFOR Formats Manual	Naohiko Otuka (ed.)
Rev. 2015/08	EXFOR Formats Manual	Otto Schwerer (ed.)
Rev. 2010/09	EXFOR Formats Manual	Naohiko Otuka (ed.)
Rev. 2008/02	EXFOR Exchange Formats Manual	Otto Schwerer (ed.)
Rev. 2004/08	EXFOR Exchange Formats Manual	Otto Schwerer (ed.)
Rev. 2001/04	EXFOR Systems Manual	Victoria McLane (ed.)

Table of Contents

INTRODUCTION	
History	
EXFOR Format	1
Chapter 1. GENERAL STRUCTURE OF THE EXCHANGE FORMAT	1.1
Definition of a subentry	
Permitted character set	
Identification of files, entries, and subentries	
Centre identification characters	
EXFOR records	1.5
Chapter 2. SYSTEM IDENTIFIERS	2.1
System identifier records	2.1
System identifier sequence	2.5
Chapter 3. BIB SECTION	3.1
Information-identifier keywords	
Coded (machine-retrievable) information	
Free text	
Codes and free text	3.3
Examples of BIB sections	3.5
Chapter 4. COMMON AND DATA SECTIONS	4.1
Multiple representations of independent variables	
Repetition of data headings	4.3
COMMON section	4.4
DATA section	
Field sequence of a DATA table	4.5
Line sequence of a DATA table	4.5
Chapter 5. POINTERS	5.1
Multiple reaction formalism	
Vector common data	
BIB/DATA links	5.3
BIB/BIB links	5.4
Complemental results	5.4
Chapter 6. REACTION SPECIFICATION	6.1
Coding of nuclides and compounds	
Reaction field	
Quantity field	
Data type field	
Reaction combinations.	
Reaction ratios	

EXFOR Formats Manual

Multiple reaction formalism	6.9
Variable nucleus.	
Variable number of emitted particles	
Links between reaction quantity and data headings	
Cross references of data heading to family codes	
Chapter 7. INFORMATION-IDENTIFIER KEYWORDS AND CODING RULES	
Information identifier categories	
Information identifier coding rules	/ . 1
ADD-RES	7.2
ANALYSIS	
ANG-SEC	
ASSUMED	
AUTHOR	
COMMENT	
CORRECTION	
COVARIANCE	
CRITIQUE	
DECAY MON	
DECAY-MON	
DETECTOR	
EN-SEC	
ERR-ANALYS	
EXP-YEAR	
FACILITY	
FLAG	
HALF-LIFE	
HISTORY	
INC-SOURCE	
INC-SPECT	
INSTITUTE	
LEVEL-PROP	
METHOD	
MISC-COL	
MOM-SEC	
MONITOR	
MONIT-REF	
PART-DET	
RAD-DET	
REACTION	
REFERENCE	
REL-REF	
RESULT	
SAMPLE	
STATUS	
SUPPL-INF	
TITLE	7.34
Chapter 8. UPDATING AND ALTERATIONS	8.1
Alterations to EXFOR entries	
Deletion of individual subentries	

EXFOR Formats Manual

Deletion of entries	8.2
Alteration flags on ENTRY and SUBENT records	8.3
Alteration flags on record level	
APPENDICES	
Appendix A: Example of an EXFOR entry	A.1
Appendix B: Covariance Data Format	B.1
Appendix C: Glossary	

(Blank page)

INTRODUCTION

EXFOR is an exchange format designed to allow transmission of nuclear reaction data between the members of the International Network of Nuclear Reaction Data Centres (NRDC)¹ which has been organized under the auspices of the International Atomic Energy Agency to coordinate the collection, compilation, and dissemination of nuclear data on an international scale. This document has been written for use by the members of the Network and includes matters of procedure as well as detailed rules for the compilation of data. Users may prefer to consult EXFOR Basics² for a brief description of the format.

History

The "EXFOR System" consists, primarily, of all experimental nuclear reaction data that has been exchanged between the members of the NRDC, and presently includes neutron, charged-particle, and photonuclear data files.

The EXFOR format has been designed for flexibility rather than optimization of data processing in order to meet the diverse needs of the nuclear reaction data centres. It was originally conceived for the exchange of neutron data through discussions among personnel from centres situated in Saclay, Vienna, Livermore and Brookhaven. It was accepted as the official exchange format of the neutron data centres at Saclay, Vienna, Brookhaven and Obninsk, at a meeting held in November 1969. As a result of two meetings held in 1975 and 1976 in which several charged-particle data centres participated, the format was further developed and adapted to cover all nuclear reaction data.

The EXFOR format is continuously refined and expanded to include new types of data as the need arises. This is accomplished through discussions among the member centres of the NRDC.

EXFOR Format

The EXFOR format allows a large variety of numerical data tables with associated textual information, *i.e.*, bibliographic and descriptive information, to be transmitted in a format:

- that is machine-readable (for checking and processing);
- that can be read easily by personnel (for updating, evaluating, etc.).

¹ See N.Otsuka, S.Dunaeva, ed., International Network of Nuclear Reaction Data Centers, IAEA report INDC(NDS)-401 Rev. 5 (2010).

² O.Schwerer (ed.), EXFOR Formats Description for Users (EXFOR Basics), IAEA report IAEA-NDS-206 (2008).

³ See IAEA report **INDC(NDU)-16/N** (December 1969).

⁴ See IAEA reports INDC(NDS)-69 (December 1975) and INDC(NDS)-77 (October 1976).

EXFOR Formats Manual

The format was designed for flexibility in order to allow a wide range of data types to be exchanged and stored. A series of keywords and codes have designed to implement this; these keywords and codes are defined in the EXFOR Dictionaries.

The working language of EXFOR is English.

The following chapters describe the exchange format in detail, in addition to discussing the use of keywords and codes.

The exchange format should not be confused with a centre-to-user format. Although users may obtain data from the centres in the EXFOR format, other centre-to-user formats have been developed to meet the needs of the users within each centre's own sphere of responsibility.

November 2014

Chapter 1

GENERAL STRUCTURE OF THE EXCHANGE FORMAT

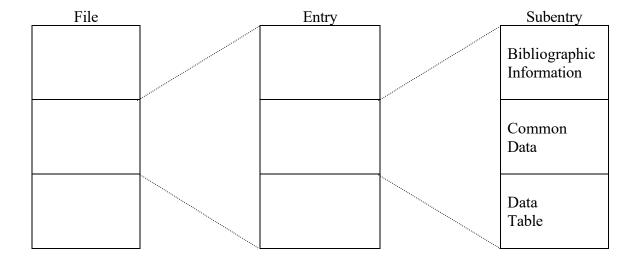
Nuclear reaction data is exchanged within the EXFOR System on EXFOR exchange files (transmissions).

This section describes the general structure and the general format of an EXFOR exchange file. More specific information may be found in the following chapters.

Structure of an EXFOR Exchange File

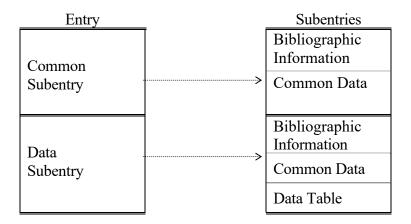
An exchange file contains a number of entries (works). Each entry is divided into a number of subentries (data sets). The subentries are composed of bibliographic (including descriptive and bookkeeping) information, and data. The data is further divided into data values that are common throughout the subentry (common data) and a data table.

The file may, therefore, be considered to be of the following form:



August 2015 1.1

In order to avoid repetition of information that is common to all subentries within an entry or to all lines within a subentry, information may be associated with an entire entry or with an entire subentry. To accomplish this, the first subentry of each work contains only information that applies to all other subentries. Within each subentry, the information common to all lines of the table precedes the table. Two levels of hierarchy are thereby established:



Definition of a subentry.

The originating centre¹ is responsible for dividing entries into appropriate subentries prior to transmission. This ensures that an entry is divided into subentries in a unique manner, which may be referenced by all centres.

- 1. A subentry is defined as a data table as a function of one or more independent variables: *i.e.*, X, X' vs. Y with associated errors for X, X' and Y (e.g., X = energy; X' = angle; Y = differential cross section) and any associated variables (e.g., standard)
- 2. When more than one representation of Y is present, the table may be X vs. Y and Y', with associated errors for X, Y and Y' (e.g., X = energy, Y = absolute cross section, Y' = relative cross section), and possible associated information. The criteria for grouping Y with Y' are that they both be derived from the same experimental information by the author of the data.
- 3. Variables may appear either in the common data portion of a subentry (when uniformly applied to all points), or as a field of the data table (when applied point-wise).
- 4. For some data, the data table does not have an independent variable X but only a function Y. (*Examples*: Spontaneous $\overline{\mathbf{v}}$; resonance energies without resonance parameters)
- 5. If the function Y is given for a single value of the variable X, and if this value of X is common for all subentries in a given entry, then X may be entered in the common data section of the first subentry. The following subentries may then contain only the value of Y in the data table.

1.2 August 2015

¹ Or a designated center, see Compilation Responsibility, NRDC Protocol.

Permitted character set

The following characters are permitted for use in the exchange format:

All Roman characters, A to Z and a to z All numbers, 0 to 9 The special characters:

```
(plus)
   (minus)
                                                       (semi-colon)
   (decimal point/full stop)
                                                       (exclamation mark)
                                                   ?
   (right parenthesis)
                                                       (question mark)
)
   (left parenthesis)
                                                       (ampersand)
                                                       (number symbol)
   (asterisk)
   (slash)
                                                       (opening bracket)
   (equals)
                                                       (closing bracket)
                                                       (quotation mark)
   (apostrophe)
                                                       (varies as sign)
   (comma)
% (percent)
                                                   (at symbol)
< (less than)
                                                       (left curly brace)
   (greater than)
                                                       (right curly brace)
                                                       (vertical bar)
   (colon)
```

Identification of Files, Entries, and Subentries.

In order to track, access, and identify data within the EXFOR Exchange System, the following labelling systems have been adopted for files, entries and subentries.

- An EXFOR Exchange File is labelled using a four-character file identification.
- An entry is labelled using a five-character accession number.
- A subentry is labelled using an eight-character subaccession number.

Each of these labels includes a centre-identification character as the first character in the string. The table on the following page lists the centre-identification characters that have been assigned. These characters define both the centre at which the information was compiled and the type of data compiled.²

August 2015 1.3

² Neutron, charged-particle, and photonuclear reaction data must be compiled in separate entries with appropriate identification, even if they were reported in the same reference. See NRDC Protocol, Data Compilation Responsibility.

Cei	ntre Identification Chara	acters
0	Preliminary	For internal centre use (i.e., not included on exchange files).
1	NNDC (Brookhaven)	Neutron nuclear data
2	NEA-DB (Paris)	Neutron nuclear data
3	NDS (Vienna)	Neutron nuclear data
4	CJD (Obninsk)	Neutron nuclear data
6	data from area 2	Data entered by NNDC; not part of the normal neutron nuclear
8	data from area 4	data 2, 4 series.
9	NDS (Vienna)	Dictionary transmission (see page 6.1)
A	CAJaD (Moscow)	Charged-particle nuclear data ³
В	KaChaPaG (Karlsruhe)	Charged-particle nuclear data ⁴
С	NNDC (Brookhaven)	Charged-particle nuclear data
D	NDS (Vienna)	Charged-particle nuclear data
Е	JCPRG (Sapporo)	Charged-particle nuclear data
F	CNPD (Sarov)	Charged-particle nuclear data
G	NDS (Vienna)	Photonuclear data
Н	NNDC (Brookhaven)	Special internal use for relativistic particle reaction data
J	JCPRG (Sapporo)	Charged-particle nuclear data for projectiles with nonpositive baryon number
K	JCPRG (Sapporo)	Photonuclear data
L	NNDC (Brookhaven)	Photonuclear data
M	CDFE (Moscow)	Photonuclear data
N	NEA-DB (Paris)	Special use for memos only
О	NEA-DB (Paris)	Charged-particle nuclear data
P	NNDC (Brookhaven)	Charged-particle nuclear data from MacGowen file ⁵
R	RIKEN (Wako)	Charged-particle nuclear data ⁶
S	CNDC (Beijing)	Charged-particle nuclear data
Т	NNDC (Brookhaven)	Charged-particle nuclear data
V	NDS (Vienna)	Special use for selected evaluated neutron data 'VIEN' file.

1.4 August 2015

Updates of these entries are the responsibility of CNPD.
 Updates of these entries are the responsibility of NDS.
 Updates of these entries are the responsibility of NNDC.
 Updates of these entries are the responsibility of JCPRG.

EXFOR Records

EXFOR Exchange files consist of 80 character ASCII records. The format of columns 1-66 varies according to the record type as outlined in the following chapters. Columns 67-79 is used to uniquely identify a record within the file. Now became optional. The records on the file are in ascending order according to the record identification. Column 80 is reserved for an alteration flag.

<u>Record identification (optional)</u>. The record identification is divided into three fields: the accession number (entry), subaccession number (subentry), and record number within the subentry. This guarantees that each record can be uniquely referenced (*i.e.*, no two records on a given file will have the same identification).

The format of these fields is as follows.

Columns 67-71 Centre-assigned accession number

72-74 Subaccession number

75-79 Sequence number

Accession number (columns 67-71, optional). Columns 67-71 contain the five-character accession number assigned by the originating centre to a given work⁷. Column 67 is the centre identification character (see page 1.4); columns 68-71 contain a centre-assigned entry number,⁸ allowing 9,998⁹ entries for each centre identification character (*e.g.*, A0198). The entries will appear on the exchange file in ascending order by accession number.

An accession number is associated with one work throughout the life of the EXFOR system. If an entry is deleted from the system, the accession number is not reassigned to another work.

<u>Subaccession number (columns 72-74, optional).</u> Columns 72-74 contain a three-digit subaccession number assigned by the originating centre. The subaccession number is used to divide an entry into a number of subentries while maintaining an interrelationship between the subentries (*i.e.*, all subentries within a given entry contain the same accession number). Each subentry may be conceptually thought of as an individual data set (a data table and its associated descriptive information). Up to 998¹⁰ subentries (data sets) may be associated with each entry (work), *i.e.*, subaccession numbers are sequentially assigned within each entry, starting at 1 and increasing toward 998.

A subaccession number is associated with a table throughout the life of the EXFOR system. If a subentry is deleted from the system, the subaccession number is not reassigned to another data table within the same entry.

August 2015 1.5

_

⁷ Leading zeros should always be included on an exchange file.

⁸ See NRDC Protocol, for more information on the assignment of accession numbers.

⁹ The integer 9999 is reserved for use in identifying the end of an exchange file (see Chapter 2).

¹⁰ The integer 999 is reserved for use in identifying the end of an entry or a file (see Chapter 2).

<u>Sequence number (columns 75-79, optional)</u>. Columns 75-79 contain a five-digit sequence number, which is used to uniquely define a record within a subentry (all records within a subentry are labelled with the same subaccession number). The numbering is sequential within a subentry. Up to 99,999¹¹ records may be associated with each subentry, *i.e.*, the record numbering within each subentry begins at 1 and increases sequentially toward 99998.

The sequence number allows referencing at the record level, *e.g.*, for updating and checking. A given sequence number need not be associated with a given record over time. The records within a subentry are renumbered sequentially following an update (alteration) procedure.

EXFOR records are always transmitted in sequential order.

Summary of Record Identification.

The first field (column 67-71) is alphanumeric; the next 2 fields (columns 72-79) are strictly numeric and may vary over the following ranges:

1) Accession Number: Centre identification character + 0001 to 9999

2) Subaccession Number: 001 to 9993) Sequence Number: 00001 to 99999

Used in combination, these fields uniquely reference information within the EXFOR System as follows:

1) Columns 67-71: Uniquely identifies an entry within the EXFOR systems.

2) Columns 67-74: Uniquely identifies a subentry within the EXFOR system.

3) Columns 67-79: Uniquely identifies a record within the EXFOR system. 12

The first two fields (columns 67-74) are associated with a subentry throughout the life of the system; that is, if a subentry is deleted from the system, the same identification is not assigned to another subentry.

<u>Column 80</u>: Until 2007, the last column of each record was used for an alteration flag, to indicate that a record and/or following records has been altered (*i.e.*, added, deleted or modified) since the work was last transmitted. Starting 2008, alterations are flagged in a different way. See Chapter 8 for the use of Alteration Flags.

-

1.6 August 2015

¹¹ The integer 9999 is reserved for use in identifying the end of a subentry, entry, or file.

¹² Columns 67-79 may be padded with zeros (0) or with blanks on an exchange file.

Chapter 2

SYSTEM IDENTIFIERS

Each of the following basic system identifiers refers to one of the hierarchy of units contained on an exchange file. These units and their corresponding basic system identifiers are:

TRANS
- A transmission is the unit
- An entry (work) is the unit
SUBENT
- A subentry (data set) is the unit

BIB - The Bibliographic Information section (hereafter referred to as the BIB

section) of a complete work or sub-work is the unit

COMMON - The Common Data section of a complete work or sub-work is the unit

DATA - The Data Table section of a sub-work is the unit

These basic system identifiers are combined with the modifiers

NO END

to indicate three conditions:

- The beginning of a unit (basic system identifier only)
- The end of a unit (modifier END preceding the basic system identifier)
- A positive indication that a unit is intentionally omitted (modifier NO preceding the basic system identifier)

However, only those combinations of basic system identifiers and modifiers that are defined on the following pages, and are included in Dictionary 1, are used.

System identifier records

The general format of a system identifier record is:

11	22	33	66
SYSTEM IDENTIFIER	N1	N2	Free text

SYSTEM IDENTIFIER may be any of the permitted system identifiers, left adjusted to begin in column 1. N1 and N2 are integers, and are right adjusted to columns 22 and 33, respectively. The significance of N1 and N2 depends on the system identifier used (see following pages).

August 2015 2.1

Columns 34-66, with the exception of the special uses listed under the system identifiers, may contain any free text that a centre wishes to use or may be used internally by the centres for additional coded information.

The following pages describe the hierarchy of an exchange file and the use of system identifier records in detail.

1. An exchange file (transmission) is one logical file.

TRANS is the first record on an exchange file.

N1 - The exchange file identification (CXXX), consisting of:

column 19: the centre-identification character, ¹

column 20-22: a three-digit number (padded with zeros), sequentially assigned to allow other centres a simple means of determining whether or not they have received all exchange files.

N2 - An eight-digit integer containing the date (year, month, and day) on which the exchange file was generated. The format is: YYYYMMDD.

The record identification contains the centre identification character in column 67 and zeros in columns 68-79.

ENDTRANS is the **last record** of the exchange file.

- N1 The number of entries (accession numbers) on the file.
- N2 Presently unused (may be blank or zero).

The record identification contains a character, whose value is \geq the centre identification character of the previous record, in column 67 and 9's in columns 68-79.

2. An exchange file is made up of one or more entries (works).

ENTRY is the **first record** of each entry.

- N1 5-character accession number
- N2 Date of last update (or date of entry if never updated) (YYYYMMDD)

The record identification contains the accession number (columns 67-71), the subentry number zero (000) (columns 72-74), and the sequence number one (00001) (columns 75-79).

ENDENTRY is the **last record** of each entry.

- N1 The number of subentries in the work.²
- N2 Presently unused (may be blank or zero).

The record identification contains the accession number (columns 67-71), the subentry number 999 (columns 72-74), and the sequence number (99999) (columns 75-79).

2.2 August 2015

¹ On files that contain entries with different centre identification characters, column 67 is assigned such that the record sorts at the beginning of the file.

² NOSUBENT records are counted as subentries when computing the number of subentries in an entry.

3. Entries are divided in subentries (data sets).

SUBENT is the **first record** of each subentry.

- N1 8-character subaccession number (accession number and subentry number).
- N2 Date of last update (or date of entry if never updated) (YYYYMMDD).

The record identification contains the subentry number (columns 67-74) and sequence number one (00001) (columns 75-79).

ENDSUBENT is the **last record** of each subentry.

- N1 The number of records within the subentry.³
- N2 Presently unused (my be blank or zero).

The record identification contains the subaccession number (columns 67-74) and sequence number 99999 (columns 75-79).

NOSUBENT is a positive indication that no subentry exists for a subaccession number.⁴

- N1 8-character subaccession number (accession number and subentry number).
- N2 Date of last alter or blank (if merely assigned and not yet used).

The record identification is the same as on a SUBENT record.

4. Each subentry but the first contains three sections or, for each section, a positive indication that the section is not given. The sections are BIB, COMMON, and DATA. The first subentry (Common Subentry) does not contain a DATA section.

The record identification for these system identifiers contains the subaccession number (columns 67-74), and the sequence number, assigned sequentially within the subentry (columns 75-79).

August 2015 2.3

³ Not counting the SUBENT and ENDSUBENT records.

⁴ A subentry number has been assigned, but that either the information associated with it was not ready at the time the file was transmitted by the center, or that the subentry has been deleted or combined with another subentry.

BIB section contains bibliographic information.

BIB is the first record of each BIB section

- N1 Number of information-identifier keywords in the BIB section.
- N2 Number of records within the BIB section.⁵

ENDBIB is the **last record** of each BIB section.

- N1 Number of records within BIB section (same as N2 on BIB record).
- N2 Presently unused (may be blank or zero).

NOBIB is a positive indication that no BIB section is given in the subentry.

- N1 Presently unused (may be blank or zero).
- N2 Presently unused (may be blank or zero).

COMMON section contains common data.

COMMON is the **first record** of each common data section.

- N1 Number of common data fields.
- N2 Number of records within the common section.⁶

ENDCOMMON is the **last record** of each common data section.

- N1 Number of records within the common section (same as N2 on COMMON record).
- N2 Presently unused (may be zero or blank).

NOCOMMON is a positive indication that no common data section is given in the subentry.

- N1 Presently unused (may be blank or zero).
- N2 Presently unused (may be blank or zero).

DATA section contains the data table.⁷

DATA is the first record of each data table section. (May not appear in the first (SAN=1) subentry).

- N1 Number of fields (variables) associated with each line of a data table.
- N2 Number of data lines within the table (excluding headings and units). Note that if N1> 6, a line will consist of more than one record.

ENDDATA is the **last record** of each data table section. (May not appear in the first (SAN=1) subentry).

- N1 Number of records within the data section.⁸
- N2 Presently unused (may be zero or blank).

NODATA is a positive indication that no data table section is given in the subentry. (May not appear in the first (SAN=1) subentry).

- N1 Presently unused (may be zero or blank).
- N2 Presently unused (may be zero or blank).

2.4 August 2015

⁵ Not counting the BIB and ENDBIB records.

⁶ Not counting the COMMON and ENDCOMMON records.

⁷ Does not appear in the first (common) subentry.

⁸ Not counting the DATA and ENDDATA records.

System identifier sequence

The following table specifies the permissible order in which system identifiers may appear.

SYSTEM IDENTIFIER	LEGAL FOLLOWING RECORD	LEGAL PRECEDING RECORDS	
TRANS	ENTRY	No information precedes TRANS	
ENDTRANS	(no information follows ENDTRANS)	ENDENTRY	
ENTRY	SUBENT, NOSUBENT	ENDENTRY, TRANS	
ENDENTRY	ENTRY, ENDTRANS	ENDSUBENT, NOSUBENT	
The following ap	plies to the first subentry (subentry numb	ber $= 1$).	
SUBENT	BIB, NOBIB	ENTRY	
ENDSUBENT	SUBENT, ENDENTRY, NOSUBENT	ENDCOMMON, NOCOMMON	
NOSUBENT	SUBENT, ENDENTRY, NOSUBENT	ENTRY	
BIB	(a bibliographic record)	SUBENT	
ENDBIB	COMMON, NOCOMMON	(a bibliographic record)	
NOBIB	COMMON, NOCOMMON	SUBENT	
COMMON	(a common data record)	ENDBIB, NOBIB	
ENDCOMMON	ENDSUBENT	(a common data record)	
NOCOMMON	ENDSUBENT	ENDBIB, NOBIB	
The following ap	The following apply to the remaining subentries (subentry number $\neq 1$).		
SUBENT	BIB, NOBIB	ENDSUBENT,NOSUBENT	
ENDSUBENT	SUBENT, ENDENTRY, NOSUBENT	ENDDATA, NODATA	
NOSUBENT	SUBENT, ENDENTRY, NOSUBENT	ENDSUBENT, NOSUBENT	
BIB	(a bibliographic record)	SUBENT	
ENDBIB	COMMON, NOCOMMON	(a bibliographic record)	
NOBIB	COMMON, NOCOMMON	SUBENT	
COMMON	(a common data record)	ENDBIB, NOBIB	
ENDCOMMON	DATA, NODATA	(a common data record)	
NOCOMMON	DATA, NODATA	ENDBIB, NOBIB	
DATA	(a data heading record)	ENDCOMMON, NOCOMMON	
ENDDATA	ENDSUBENT	(a data record)	

August 2015 2.5

(Blank page)

2.6 August 2015

Chapter 3

BIB SECTION

The BIB section contains the bibliographic information (e.g., reference, authors), descriptive information (e.g., neutron source, method, facility), and administrative information (e.g., history) associated with the data presented. It is identified on an exchange file as that information between the system identifiers BIB and ENDBIB.

The length of a BIB section should not be increased when neither additional information nor a better explanation is offered - this makes the entry less user friendly. Redundant information should be included in a BIB section only when there is a good reason specific to the entry.

A BIB record consists of three parts:

columns 1-11: information-identifier keyword field,

columns 12-66: information field, which may contain coded information and/or free

text,

columns 67-79: record identification field (see Chapter 1).

A set of information identifiers has been devised so that each item of BIB information can be identified for computer processing.

BIB information for a given data set consists of the information contained in the BIB section of its subentry together with the BIB information in subentry 001. That is, information coded in subentry 001 applies to all other subentries in the same entry. A specific information-identifier keyword may be included in either subentry or both.

Information-identifier keywords

The information-identifier keyword is used to define the significance of the information given in columns 12-66. The keyword is left adjusted to begin in column 1, and does not exceed a length of 10 characters (column 11 is either blank, or contains a pointer, see Chapter 5). These keywords may, in general, appear in any order within the BIB section.

An information-identifier keyword is not repeated within any one BIB section. If pointers are present, they appear on the first record of the information to which they are attached and are not repeated on continuation records. A pointer is assumed to refer to all BIB information until either another pointer or a new keyword is encountered. As this implies, pointer-independent information for each keyword appears first. (See Chapter 5 for use of pointers).

June 2022 3.1

A list of all Information Identifiers is given in Dictionary 2. For detailed coding rules, see Chapter 7.

Coded (machine-retrievable) information

Some information-identifier keywords have associated with them a standard set of coded information. A set of dictionaries is provided for defining the meaning of any coded information that is not self-explanatory.¹

Coded information may be used:

- to define the actual BIB information,
- as a link to the COMMON and DATA section,
- to enter associated numerical data.

Coded information may also be useful for retrieval or for identification of a data set.

Coded information is enclosed in parentheses and left adjusted so that the opening parenthesis appears in column 12. Several pieces of coded information may be associated with a given information-identifier keyword.

For some keywords, a restriction is placed upon the maximum length of the associated coded information.² For some cases, the information may be continued onto successive records. Information on continuation records does not begin before column 12 (columns 1-10 are blank and column 11 is blank or contains a pointer (see Information-Identifier Keyword, above)). The coded information is kept as concise as possible so that it may be used efficiently.

Note that some information-identifier keywords have no coded information associated with them and that, for many keywords, which may have coded information associated with them, it need not always be present.

<u>Use of codes</u>. Codes for use with a specific keyword are found in the relevant dictionary. However, for some keywords, the code string may include retrievable information other than a code from one of the dictionaries.

In general, codes given in the dictionaries may be used singly or in conjunction with one or more codes from the same dictionary. Two options exist if more than one code is used:

a) two or more codes within the same set of parenthesis, separated by a comma; for example:

```
KEYWORD (CODE1,CODE2) + free text
```

b) each code on a separate record, enclosed in it's own set of parenthesis starting in column 12, followed by free text, for example:

```
KEYWORD (CODE1) + free text ...
free text ...
(CODE2) + free text
```

3.2 Jane 2022

_

¹ Authors' names, for example, are self-explanatory, and no dictionary is needed.

² See EXFOR/CINDA Dictionary Manual for maximum length of codes.

Both of these options, or a combination of the two, are allowed, in general. However, for keywords for which the code string includes retrievable information in addition to a code, only (b) is permitted.

See detailed coding rules for each information-identifier keyword in Chapter 7 and the Dictionaries (described in the EXFOR/CINDA Dictionary Manual) for codes.

<u>Embedded blanks</u>. For many information-identifier keywords, embedded blanks are explicitly forbidden in the codes. With those exceptions, embedded blanks in the coding are allowed if they follow a code from the dictionary. They are not permitted preceding any code except for the keywords AUTHOR, <u>INSTITUTE</u> and <u>DECAY-DATA</u>.

```
Examples: METHOD (ACTIV)

DETECTOR (MAGSP, MWPC)

AUTHOR (V.Sebastian, L.Weissman)

Forbidden: DETECTOR (MAGSP, MWPC)

STATUS (DEP, 10048007)
```

Free text

Free text may be entered in columns 12-66 under each of the information-identifier keywords in the BIB section and may be continued onto any number of records. It may include parentheses, if necessary, although, in general, a left parenthesis in the text must not be used in column 12 (as this implies the opening parenthesis of coded information).

The language of the free text is English, and clear English phrasing should be used; no EXFOR codes are to be used within the free text.³

Unlimited free text is permitted with each information identifier; however, the compiler should aim to be as concise as possible. In general, the contents of the coded information should not be repeated in free text.

See also LEXFOR, Free Text.

Codes and free text

If both coded information and free text are given under an information-identifier keyword, the free text may appear either (1) on records given before the coded information, (2) on the same record as code (always after the code), or (3) on records following the code, as appropriate. The free text of the second and third cases explains the coded information which the free text follows.

Example:

```
ERR-ANALYS (ERR-T) Total uncertainty propagated from two sources:
- uncertainty due to normalization,
(ERR-S) - uncertainty due to counting statistics.
rather than
```

June 2022 3.3

³ Expansions of these codes may be used, at the compiler's discretion, embedded in free text.

```
ERR-ANALYS (ERR-T) Total uncertainty propagated from two sources:

(ERR-S) - uncertainty due to counting statistics,

- uncertainty due to normalization.
```

In general, coded information given with an information-identifier keyword is for the purpose of machine processing and the free text is self-explanatory. That is, coded information is expanded into clear English and amplified as necessary in the free text. However, for some keywords, such an expansion of the codes is not given, on the assumption that such expansion, when needed, will be done by an editing program. In such cases, an indication may be given that the coded information is not expanded by the compiler within this free text, but is meant to be expanded by an editing program. This indication is given by:

either a decimal point (full stop) immediately following the closing parenthesis, or a completely blank field between the closing parenthesis and column 66.

Example:

```
DETECTOR (GELI). to measure gamma spectra (SCIN)

(HPGE) Co-axial high-purity Ge p-type detector
```

In this example, the first two codes are meant to be expanded by an editing program, while the third one is not:

```
DETECTOR (GELI) <u>Germanium-Lithium detector</u> to measure gamma spectra (SCIN) <u>Scintillation detector</u> (HPGE) Co-axial high-purity Ge p-type detector
```

See Chapter 7 for details on specific information-identifier keywords.

3.4 Jane 2022

Example of BIB sections

1	111	22	33	44	55	[66
ENTRY		00001				
SUBENT		00001001				
BIB						
AUTHOR		(J.W.Dow, M.P.	Jones) This sp	ace may contain an	y free text.	
		The beginning of a 110).	new BIB entry is in	dicated by a non-b	lank in the keyword	d field (columns 1-
INSTITUTE		(3AAABBB) S i	nce the keyword fie	eld is non-blank, th	is is considered a n	ew BIB entry.
INC-SOURCE		(ABC, WXYZ) T	his is an example	of a BIB entry wi	th more than one	piece of machine-
		retrievable informat	ion in one set of pa	renthesis. The abs	ence of a pointer in	column 11 shows
		that this information			ī	
COMMENT		This is an example	of a BIB entry with	out coded informat	ion.	
	1	The pointer in colu				cords, until a new
		pointer is encounter				
ENDBIB		•		-	_	
NOCOMMON						
ENDSUBENT						
SUBENT						
BIB						
REACTION	1	(92-U-235(N,E	L),,WID)	This is an example	of multiple reaction	ons
	2	(92-U-235(N,F		with pointers	1	
ANALYSIS	1	(CDEFG). This	s is an example of	f a BIB entry wit	h more than one	piece of machine-
						sis. The pointer in
		colu	mn 11 links each p	art of the BIB entr	y to other informati	on in this subentry
	2	(HIJ). and	in subentry 1 with	the same pointer.	The point after the	closing parenthesis
		indi	cates that the conte	nt of the code in pa	renthesis is not exp	panded in free text,
			ould be required if			
ENDBIB			•	1		
•••						
•••						
•••						
ENDSUBENT						
ENDENTRY						

June 2022 3.5

(Blank page)

3.6 Jane 2022

Chapter 4

COMMON AND DATA SECTIONS

The format of the Common Data (COMMON) and Data Table (DATA) sections is identical; however, the significance of the content is different. Each section is a table of data with its associated data headings and units. The common data consists of fields containing constant parameters that apply to each line of a point data table; *i.e.*, there is only one data line in the Common Data section. The Data Table contains fields of information; each field, generally, contains values as a function of one or more independent variables (*e.g.*, angle, angular error, cross section, cross section error), *i.e.*, one or more lines of data. A data field that has a constant value over all rows of the DATA section, *e.g.*, gamma-ray energy, could better be entered as a constant parameter in the COMMON section.

The number of fields in a data line is restricted to 18. Each physical record may contain up to six information fields, each 11 columns wide. If more than six fields are used, the remaining information is contained on the following records. Therefore, a data line consists of up to three physical records.

Records are not packed; rather, individual point information is kept on individual records; *i.e.*, if only four fields are associated with a data line, the remaining two fields are left blank, and, in the case of the data table, the information for the next line begins on the following record. Similarly, if eight fields are used, the remaining four fields on the second record remain blank. These rules also apply to the headings and units associated with each field. (See example on page 4.4).

Free text may not be entered in the COMMON and DATA sections.

The content of the COMMON and DATA sections are as follows:

- Data headings for each field (if more than six fields are needed, the headings are continued onto successive records). The data headings are left adjusted to the beginning of each field (columns 1, 12, 23, 34, 45, 56). The list of legal data headings is given in Dictionary 24 (see EXFOR/CINDA Dictionary Manual).
 - A one-character *pointer* may be placed in the last (eleventh) column of a field heading to link the field with specific BIB records, COMMON fields, and/or DATA fields of the same subentry or subentry 001. See Chapter 5 for more information on pointers.
- Data units for each field (if more than six fields are needed, the units are continued onto successive records). The data units are left adjusted to the beginning of each field (columns 1, 12, 23, 34, 45, 56). The list of legal data units is given in Dictionary 25 (see EXFOR/CINDA Dictionary Manual).

June 2022 4.1

Records containing the numerical data (if more than six fields are used, the data are continued onto successive records). The numerical data are FORTRAN real numbers readable using a floating-point format (*i.e.*, an E-format).

FORTRAN real numbers readable according to a floating-point format means, in detail:

- A decimal point is always present, even for integers.
- A decimal number without an exponent can have any position within the 11-character field.
- No blank is allowed following a sign (+ or -).
- A plus sign may be omitted, except that of an exponent when there is no E.
- In an exponential notation, the exponent is right adjusted within the 11-character field. The mantissa may have any position.

The values are either zero or have absolute values between 1.0000E-38 and 9.999E+38. The following table contains examples of valid entries:

Fixed point numbers with a decimal point	Floating point numbers with an exponent ¹			
	Language independent	Fortran specific		
0.14	+0.014E+01	1.4-1		
0.14	0.0014E+2	14.+0		
0.14	0.0014E2	1.40 -01		
+0.14	.0014E+2	14.0 +00		
-0.14	-0.140E+00	1.40 E-01		
14	14E0	14.0 E+00		
14.7	1.4E-1			

A data set consists of the three sections:

COMMON section of subentry $nnn \neq 001$,

DATA section of subentry $nnn \neq 001$,

COMMON section of subentry 001 of same entry.

The following restrictions apply within a data set.

Multiple representations of independent variables

Only one representation of an independent variable may be given for each data set (e.g., either angle or cosine may be given, not both).

4.2 June 2022

_

¹ In Fortran specific floating point numbers, E can be dropped and blanks are allowed within the 11-character field.

Repetition of data headings

No field heading (data heading plus, perhaps, a pointer) may be repeated except for the following cases. Fields with identical data headings will be adjacent and will appear within only one of the three sections mentioned above.

1. Two or more unresolved secondary energies are entered, e.g., as follows:

E-LVL	E-LVL	E-LVL
MEV	MEV	MEV
0.077	0.107	0.177

Similarly, the data heading EN-RES may be repeated in the case of unresolved resonance energies.

2. An angle given in degrees and minutes and/or seconds is entered in two or three separate fields with the data heading ANG repeated, as follows:

ANG	ANG	ANG
ADEG	AMIN	ASEC
90.	47.	10.

Other data headings beginning with ANG may be repeated in the same way.

3. Half-life values in different units, such as SEC, DAY, YR, are entered as follows:

Any other data heading starting with HL (*e.g.*, HL1) may be repeated in the same way. This usage cannot occur in a COMMON section.

4. Errors or resolutions given in different units over an energy range are entered as follows:

```
EN-RSL EN-RSL KEV PER-CENT 20.
```

5. Two or more unresolved masses (for mass yields) are entered as follows:

```
MASS MASS NO-DIM NO-DIM 135. 136.
```

6. Two or more flags defined under the information-identifier keyword FLAG that apply to the same line of the data table are entered as follows:

```
FLAG FLAG NO-DIM 1. 2. 3.
```

June 2022 4.3

COMMON Section

The COMMON section is identified as that information between the system identifiers COMMON and ENDCOMMON. (See page 2.4 for details on the COMMON and ENDCOMMON records).

In the common data table, only one value is entered for a given field, and successive fields are not integrally associated with one another. If more than six fields are used, the point data is continued on successive records (maximum of 3 records or 18 fields). The following record or records are then associated with the next point.

The data heading DATA and its derivatives are not used in the COMMON section, except for those derivatives that contain the suffix -ERR.

An example of a common data table:

1	12	23	34	45	56	66
COMMON						
EN	EN-ERR	E	E-ERR			
MEV	MEV	MEV	MEV			
2.73	0.16	1.38	0.21			
ENDCOMMON						

An example of a common data table with more than 6 fields:

1 COMMON	12	23	34	45	56 6	56
EN MONIT-ERR	EN-ERR	EN-RSL	E-LVL	E-LVL	MONIT	
-	MEV	MEV	MEV	MEV	MB	
2.73 0.123	0.02	0.05	2.73	2.78	3.456	
ENDCOMMON						

DATA Section

The DATA section is identified as that information between the system identifiers DATA and ENDDATA. (See page 2.4 for details on the DATA and ENDDATA records.)

In the DATA table, all entries on a record are integrally associated with an individual point. If more than six fields are used, the point data is continued on successive records (maximum of 3 records or 18 fields). The following record or records are then associated with the next point.

Every line in a data table gives data information. This means, for example, that a blank in a field headed DATA is permitted only when another field contains the data information on the same line, *e.g.*, under DATA-MAX. In the same way, each independent variable occurs at least once in each line (*e.g.*, either under data headings E-LVL or E-LVL-MIN, E-LVL-MAX, see example on page 4.6). Supplementary information, such as resolution or standard values, is not given on a line of a data table unless the line includes data information. Blanks are permitted in all fields.

4.4 June 2022

An example of a point data table is shown below with its associated DATA and ENDDATA records.

1	12	23	34	45	56	66
DATA						
ANG	ANG-ERR	DATA	DATA-ERR	DATA-MAX		
ADEG	ADEG	MB/SR	MB/SR	MB/SR		
10.7	1.8	138.	8.5			
22.9	1.2	127.	4.2			
39.1	0.9			83.2		
46.7	0.7	14.8	2.9			
ENDDATA						

Field sequence in a DATA Table

There are four categories of data occurring in data tables, namely

- independent variables (EN, EN-MIN, EN-RES, E, ANG, etc.);
- dependent variables (DATA);
- associated quantities (EN-ERR, ANG-RSL, DATA-ERR, etc.);
- additional information (MONIT, MISC, FLAG, HL, etc.).

The division between different categories and families within categories is defined in EXFOR Dictionary 24 (Data Headings)² (see EXFOR/CINDA Dictionary Manual).

DATA tables are arranged as follows:

- All fields with **independent variables** precede fields with **dependent variables**. Fields to the left of the first dependent-variable field are considered as independent-variable fields, or independent-variable associated quantities.
- Fields with **additional information** are, preferably, placed after the last dependent-variable field, but, if they refer to a specific field, they may be placed next to it.
- Fields with **associated quantities** are placed right after the field to which they refer.

The EXFOR table will then look as follows.

DATA		
independent variable(s)	dependent variable(s)	additional information
+ associated quantities	+ associated quantities	
ENDDATA	-	

Line sequence of a DATA Table

Values of the independent variable increase or decrease monotonically throughout the table. If fields for more than one independent variable are given, they are arranged so that the rate with which the values change within each field increases from left to right. Values in a given independent-variable field increase or decrease monotonically until the value in the preceding independent-variable field changes or the end of the table is reached.

June 2022 4.5

² Note that some data headings may be used either as independent variables or as additional information.

Example:

DATA				
EN	EN-ERR	ANG	ANG-ERR	DATA
MEV	MEV	ADEG	ADEG	MB/SR
1.	.02	35.	10.	
1.	.02	60.	10.	
1.	.02	90.	10.	•••
2.	.02	30.	5.	•••
2.	.02	60.	5.	
2.	.02	90.	5.	
3.	.03	30.	5.	
3.	.03	60.	5.	
3.	.03	90.	5.	•••
ENDDATA				

Alternatively, this table may be given in the vector common data formalism using pointers; see page 5.2.

A slight complication arises with families of independent variables referring to basically the same quantity, as, for instance, the fields referring to excitation energies of the residual nucleus in the following example. In this case, the monotone rule applies to the sequence of numbers consisting of the first (left-most) non-blank value within the group on each line.

Example:

DATA EN	E-LVL	E-LVL	E-LVL-MIN	E-LVL-MAX	DATA
MEV	MEV	MEV	MEV	MEV	В
		141F A	I*IIi V	IAIT? A	D
3.0	0.506				
3.0	0.81				
3.0	0.990	0.998			
3.0			1.250	1.300	•••
3.0	1.400				•••
4.5	0.405				•••
ENDDATA					

4.6 June 2022

Chapter 5

POINTERS

Different pieces of EXFOR information may be linked together by pointers. A pointer is a numeric or alphabetic character (1,2...9,A,B,...Z) placed in the eleventh column of the information-identifier keyword field in the BIB section and in the field headings in the COMMON or DATA section.

Pointers may link, for example,

- one of several reactions with its data field;
- one of several reactions with a specific piece of information in the BIB section (e.g., ANALYSIS), and/or with a value in the COMMON section, and/or with a field in the DATA section;
- a value in the COMMON section with any field in the DATA section.

In general, a pointer is valid for only one subentry. A pointer used in the first subentry applies to all subentries and has a unique meaning throughout the entire entry.

In the BIB section, the pointer is given on the first record of the information to which it is attached and is not repeated on continuation records. The pointer is assumed to refer to all BIB information until either another pointer is encountered, or until a new information-identifier keyword is encountered. This implies that pointer-independent information for each keyword appears first.

See also LEXFOR, Pointers

The use of pointers is restricted to the five cases given on the following pages.

January 2011 5.1

1. Multiple Reaction Formalism¹

In certain cases (see page 6.7 and **LEXFOR**, **Multiple Reaction Formalism**) more than one code unit may be given under the REACTION keyword for a subentry, each unit having its own data field(s). Each data field is then linked to the appropriate code string by means of a pointer.

Example:

BIB	0) ====)			
REACTION 1 (92-U-235(N				
2 (92-U-235 (N				
3 (92-U-235 (N	,TOT),,WID)		i	
ENDBIB				
COMMON				
MOMENTUM L DATA-ERR 1				
NO-DIM EV				
ENDCOMMON				
DATA				
DATA 1 DATA 2	DATA 3	DATA-ERR	To the state of th	
EV NO-DIM	MILLI-EV	MILLI-EV		
•••		•••		
•••		•••		
ENDDATA				

In the example above, the field headed MOMENTUM L in the COMMON section does not have a pointer and, therefore, relates to all fields of the DATA section. The field in the COMMON section headed DATA-ERR is linked, by means of a pointer, to fields of the DATA section and to a specific REACTION code in the BIB Section with the pointer 1. Each field in the DATA section is linked to the REACTION code in the BIB Section with the same pointer.

2. Vector Common Data

Multi-dimensional tables may be coded using pointers. (See page 4.6 for alternate coding of multi-dimensional tables).

The following rules apply to the use of vector common data:

• If a pointer links a set of independent-variable data headings, (e.g., EN, ANG, E-LVL), one of which appears in the COMMON section, all other pointers will also link with the same set of independent-variable data headings, i.e.; the following is forbidden:

- Units referring to a given independent variable will be the same for all pointers.
- For a given independent variable, the number of data headings repeated for each pointer will be the same.
- The vector common formalism may not be combined with the multiple reaction formalism.

5.2 January 2011

¹ The multiple reaction formalism is used only for the specific cases listed in **LEXFOR**, **Multiple Reaction Formalism**.

Example:

COMMON						
ANG	1	ANG 2	ANG 3			
ADEG		ADEG	ADEG			
						
ENDCOMMON						
DATA						
EN		DATA 1	DATA-ERR 1	DATA 2	DATA-ERR 2	DATA 3
DATA-ERR	3					
MEV		MB/SR	MB/SR	MB/SR	MB/SR	MB/SR
MB/SR						
			•••		•••	
ENDDATA						

3. BIB/DATA Links

Pointers used for multiple reactions or for vector common data may be also be used elsewhere in the BIB section in order to link certain information to one of the multiple reactions or vector common fields.

Example:

BIB			1 1 1 1 1 1 1			
•••						
COMMENT	1					
ENDBIB						
COMMON				ĺ		
ANG	1 ANG	2 ANG	3			
ADEG	ADEG	ADEG				
	•••			į		
ENDCOMMON						
DATA						
EN	DATA	1 DATA	2 DATA	3		
MEV	MB/SR	MB/SR	MB/SR			ĺ
•••	•••	•••	•••	•••	# # # # # # # # # # # # # # # # # # #	
•••				ļ		
ENDDATA						

or

BIB	= = = = = = =
REACTION	1 ()
	2 ()
PART-DET	1 ()
	2 ()
ENDBIB	

Forbidden:

BIB		
REACTION	()	
PART-DET	1 ()	
	2 ()	
ENDBIB		
COMMON		
MONIT	1 MONIT	2
•••		

January 2011 5.3

4. BIB/BIB Links

Pointers may be used to link pieces of BIB information, all referring to the same reaction. If the multiple-reaction or vector-common formalism is used, BIB/BIB links are used only to link to existing pointers, as in BIB/DATA Links.

Example:

BIB		
REACTION	()	
PART-DET	1 ()	
	2 ()	
DETECTOR	1 ()	
	2 ()	
ENDBIB		

5. Complemental results

Different results for the same quantity in the same experiment, e.g., by two different methods of analysis, may be entered in the same subentry, distinguished by the pointers. In this case, the code unit under the REACTION keyword is repeated.² (See also **LEXFOR**, **Status** / **Interdependent Data**).

Example:

BIB	= = = = =	
REACTION	1 ()	
	2 ()	
ANALYSIS	1 ()	
	2 ()	ĺ
ENDBIB		

5.4 January 2011

_

² From a processing point of view, this is the same concept as multiple reactions (described on page 6.9)

Chapter 6

REACTION SPECIFICATION

The reaction and quantity for the data coded in the data table is specified using the information-identifier keyword REACTION, therefore, this keyword must always be present in a data set. Because of its importance, the use of this keyword will be given in detail in this chapter, along with information on its links to the data.

A REACTION unit consists of three major fields:

(reaction, quantity, data-type)

If a code string is too long to fit between columns 12 and 66, it may be broken for continuation onto the next record, but the break must come at the end of a field or subfield, *i.e.*, the comma separating the subfields should be the last character on the line.

More than one reaction unit may be given as a **Reaction Combination** or in the **Multiple-Reaction Formalism**.

Detailed coding rules are given on the following pages.

Coding of r	nuclides and compounds	6.2
Reaction fi	eld	6.2
SF1.	Target Nucleus	
SF2.	Incident particle	
SF3.	Process	
SF4.	Reaction Product	
Quantity fie	eld	6.6
SF5.	Branch	
SF6.	Parameter	
SF7.	Particle considered	
_	Modifier	
Data type f	ield	6.7
SF9.	Data type	
	ombinations	
Reaction ra	tios	6.8
Multiple-R	eaction Formalism	6.9
Variable nu	ıcleus	6.9
Variable nu	ımber of emitted particles	6.10
Links betw	een reaction quantity and data headings	6.10

June 2022 6.1

Coding of nuclides and compounds

Nuclides appear in the coding of many keywords. The general code format is *Z-S-A-X*, where:

- Z is the charge number; up to 3 digits, no leading zeros
- S is the element (Dictionary 8) or particle symbol; 1 or 2 characters. An asterisk (*) is used for super-heavy elements that do not have element symbols.
- A is the mass number; up to 3 digits, no leading zeroes. A single zero denotes natural isotopic composition (limited to special cases as given under the specific keyword).
- X is an isomer code denoting the isomeric state (this subfield may be omitted)

X may have the following values (see also **LEXFOR**, **Isomeric States**):

- G for ground state (of a nucleus which has a metastable state)
- M if only one metastable state is regarded
- M1 for the first metastable state
- M2 for the second, etc.
- T for sum of all isomers (limited to use within an isomeric ratio in SF4 of the reaction string)
- L if only one quasi-metastable state is regarded
- L1 for the first quasi-metastable state, *etc*.

Exceptions to this coding are noted on the pages for each keyword. (See also **LEXFOR**, **Elements**). Valid nuclide codes are given in Dictionary 227 (see EXFOR/CINDA Dictionary Manual).

<u>Compounds</u> may in some cases replace the nuclide code. The general format for coding compounds is either the specific compound code, taken from Dictionary 209, the general form for an oxide *Z-S-OXI*, or the general code for a compound of the form *Z-S-CMP*. (See also **LEXFOR**, **Chemical Compounds**).

Example: 26-FE-CMP

Reaction field

The reaction field consists of four subfields, separated by commas or parentheses (not interchangeable):

(SF1(SF2,SF3)SF4,quantity,data type)

SF1. Target nucleus. Contains one of the following:

- a) Z-S-A-X, as described above, but with the following exceptions:
 - A = 0 denotes natural isotopic mixture,
 - X may not have the value G.
- b) *Z-S*-CMP, see above.

SF2. Incident projectile. Contains one of the following:

- a) a particle code from Dictionary 33 with an "allowed SF2 flag" (2).
- b) for particles heavier than an α , a code in the form Z-S-A-X (X may not have the value G), as described above.

See also LEXFOR, Particles.

6.2 June 2022

Notes on SF1 and SF2

Target is given in SF1 and the incident projectile is given in SF2. If the incident energy is given in centre-of-mass energy (EN-CM) or laboratory incident energy per nucleon (MEV/A, etc.), and reversing the order of the target and the projectile does not change the numerical data, the REACTION is coded using the tautology formalism. See LEXFOR **Incident Particles** for use of the tautology formalism for inverse kinematics. When such a tautology is given, an explanation about the sample and incident particle beam must be given under SAMPLE and INC-SOURCE.

Example:

```
REACTION ((1-H-2(9-F-19,P)9-F-20,,SIG) = (9-F-19(1-H-2,P)9-F-20,,SIG))
```

(Cross section for ²H(¹⁹F,p)²⁰F given with incident energy in centre-of-mass)

<u>SF3. Process.</u> In general, this field contains a process code or the particle(s) produced in the reaction with the exception of the reaction product (which is given in SF4), or a combination of the two (see Coding rules, following). <u>SF3 must be different from SF2</u>.

<u>Coding</u>: This subfield contains one of the following:

- a) A process code from Dictionary 30, e.g., TOT.
 - For coding of SF3 in the case of scattering see LEXFOR, Scattering.
- b) A particle code from Dictionary 33 with an "allowed SF3 flag" (3), which may be preceded by a multiplicity factor with a value of $2\rightarrow99.1$

Gammas are coded only:

- for a capture process, e.g., (P,G).
- when they are needed to define the partial reaction considered, *e.g.*, (N,G+F),SEQ. In all other cases, gammas are considered as self-evident and are, therefore, not coded, *e.g.*, (P,N) is coded, not (P,G+N). Compare SF7, Particle Considered, page 6.5.
- c) For particles heavier than α , a <u>nuclide code</u> in the form *Z-S-A-X* (see **Coding of Nuclides and Compounds**, but the mass number may not have the value zero). No multiplicity factor is allowed; instead the nuclide code is repeated, if necessary.

d) Combinations of a), b) and c), with the codes connected by '+'. Such a combination may be followed by +F or +X. Other process codes are not connected by '+'. Outgoing particles are ordered starting with the *lightest*² at the left of the subfield, followed by the *Z-S-A-X* formatted codes, in *Z*, *A* order.

Examples: HE3+8-0-16

June 2022 6.3

-

¹ In the few cases where the multiplicity factor may exceed 99, the *Variable Number of Emitted Nucleons Formalism* may be used, see page 6.9.

² Lowest Z, then lowest A.

An exception to this order is when SF5 contains the code SEQ, which indicates that the particles are ordered in the sequence in which the reaction proceeds (see **LEXFOR**, **Outgoing Particles**).

Examples:

```
(... (P, HE3+3-LI-6) 3-LI-6, ,...) Emission of <sup>3</sup>He and two <sup>6</sup>Li.
(... (9-F-17, P+X) 8-O-16, ...) Emission of proton, <sup>16</sup>O and anything
(... (N, N+F) , , ...) Inelastic scattering followed by fission
```

<u>SF4. Reaction Product.</u> In general, the heaviest of the products is defined as the reaction product (also called residual nucleus). In the case of two reaction products with equal mass, the one with the larger Z is considered as the *heavier* product. Exceptions or special cases are:

a) If the branch code SEQ is given in SF5, indicating that the sequence of several outgoing particles and/or processes coded in SF3 is meaningful, the nuclide to be coded in SF4 is the heaviest product of the <u>last process</u> (*e.g.*, break-up).

Examples:

```
(....(..., D+N) 2-HE-4, SEQ, ...) Emission of deuteron followed by break-up of <sup>5</sup>He
(....(..., P+A+X), SEQ, ...) Proton emission followed by alpha emission then followed by unspecified process
```

The branch code SEQ may not be used when there are only two products in SF3 and SF4.

- b) For a product nuclide that is unstable and breaks up with the emission of a particle (e.g., $^8\text{Be} \to 2\alpha$), if the reaction is dependent on the nuclide before break-up, the pre-breakup particle may be coded in SF4. See **LEXFOR**, **Light-Nuclei Reactions** (**Z**<6) for a complete discussion.
- c) There is no reaction product if a nuclear quantity (defined in Dictionary 236 with the reaction type NQ) is given.
- d) A reaction product is not coded if the reaction specifies a resonance parameter (defined in Dictionary 236 by using the resonance flag '.').
- e) There is no reaction product if the reaction is measured for a target of natural isotopic composition or a chemical compound (except for scattering, see case f below). *Example:* (40-ZR-0 (N,G),,SIG)
- f) If a process code is required for SF3, then there are special rules for what is given in SF4.
 - 1. For total (TOT), absorption (ABS), nonelastic (NON), and total charge change (TCC) cross sections, SF4 is blank. See **LEXFOR**, **Total**, **Absorption**, **Nonelastic**, **Reaction Mechanisms**, and **Cross Sections**, respectively, for more information.
 - 2. For fission (F) and fusion (FUS), SF4 is blank or contains nuclide code or a variable product (ELEM, MASS, ELEM/MASS).
 - 3. For the scattering processes, total scattering (SCT), elastic scattering (EL), inelastic scattering (INL), and thermal scattering (THS), the nuclide code in SF1 is also coded in

6.4 June 2022

SF4 except for the isomer code, which can be different for (de-)excitation of the isomeric state (see **LEXFOR**, **Scattering**).

- 4. For production quantities where SF3 contains only the code X, SF4 gives the particle/nuclide considered:
 - either a nuclide code or
 - a variable product (ELEM, MASS, ELEM/MASS).

See LEXFOR, Production and Emission Cross Sections.

Coding: This subfield:

a.) either is blank, the following comma is always present.

```
Examples: (26-FE-56(N,EL),,WID)
(92-U-235(N,F),,SIG)
(40-ZR-0(N,G),,SIG)
```

b.) or contains a code in the form Z-S-A-X, as described in Coding of Nuclides and Compounds.

If light particles or gammas are defined as the reaction product, these are coded using the *Z-S-A* formalism (*i.e.*, the particle codes N, G, P, *etc.*, are not used in SF4).

```
Examples: (82-PB-0 (P, X) 0-NN-1,, DA/DE) double differential neutron production cross section

(28-NI-0 (N, X) 0-G-0,, SIG) γ production cross section
```

For scattering on a target nucleus which is a natural isotopic mixture (A=0) (see **LEXFOR**, **Scattering**), A=0 is given for the product nucleus; otherwise, A=0 is not used in SF4.

In the case of isomeric ratios and sums, the isomer code may consist of a combination of codes separated by a slash or a plus sign. The use of these separators is algebraic, without parenthesis, e.g., M1+M2/G. Isomeric flags appearing in their sums should be sorted in order of G, M1, M2, e.g., – G+M1 rather than -M1+G. The code T is used in an isomeric ratio to denote the sum over all isomers (See Coding of Nuclides and Compounds, and also LEXFOR, Isomeric States).

```
Examples: (92-U-235(N,F)54-XE-124,CUM,FY) (51-SB-123(N,G)51-SB-124-M1+M2/T,,SIG/RAT)
```

c.) or, if the reaction product is entered into the data table using the data headings ELEMENT, MASS, and/or ISOMER (see Variable Nucleus), it contains one of the following codes:

ELEM if only the data heading ELEMENT is used in the data table,
MASS if only the data heading MASS is used in the data table,
ELEM/MASS if the data headings ELEMENT and MASS are used in the data table.

```
Example: (92-U-235 (N, F) ELEM/MASS, CUM, FY)
```

Use of this formalism is restricted to those cases given on Variable Nucleus.

June 2022 6.5

Note on SF3 and SF4

For reaction codes allowed in the coding of neutron-induced reactions for light targets, see LEXFOR, Light-Nuclei Reactions (Z<6).

Quantity field

The quantity field consists of four subfields, each separated by a comma. If a subfield is omitted, the separating comma is included, except that trailing commas are omitted.

(reaction, SF5, SF6, SF7, SF8, data-type)

Any subfield may contain a combination of codes from the same dictionary, separated by a slash. All combinations of codes allowed in the quantity field are given in Dictionary 236 (see EXFOR/CINDA Dictionary Manual).

<u>SF5 Branch</u>. Indicates a partial reaction, for example, only one of several energy levels or particle groups has been considered. Code(s) are taken from Dictionary 31.

<u>SF6 Parameter</u>. Contains information about the reaction parameter given, such as, integral or differential cross section. **This subfield must always be present.** Code(s) are taken from Dictionary 32.

<u>SF7 Particle Considered</u>. Provides particle code(s) indicating to which of several outgoing particles and/or reaction product the quantity refers.³ When the dataset is characterized by independent variable(s) associated with the two or more outgoing particles and/or reaction product they must be indicated by this subfield.

a) If there are several parameters, their particles considered are ordered starting with the lightest and combined by a slash (/).

Example:

(6-C-12 (P, N+P) 6-C-11,, DA/DA, N/P) Double differential cross sections with respect to the outgoing angles of the neutron and proton $(d\sigma/d\Omega_n/d\Omega_p)$

b) If a parameter is defined with several particles considered, their particle codes are ordered starting with the lightest and combined by a plus sign (+).

Example:

(6-C-12 (P,N+P) 6-C-11, DE,N+P) Differential cross section with respect to the relative energy between the outgoing neutron and proton $(d\sigma/dE_{n-p})$.

c) If the same parameter is repeated for a particle code and particle codes combined by +, the particle code should appear before the particle code combination.

Example:

(79-AU-197 (P, F) MASS,, DA/DA, HF/LF+HF) Double differential cross section with respect to the outgoing angle of the heavy fragment and the relative angle between the light and heavy fragments.

6.6 June 2022

Contains a code from Dictionary 33 with an "allowed SF7 flag" (7) (see **LEXFOR**, **Outgoing Particles**)³. The code RSD is used in SF7 when the reaction product (SF4) is the particle considered.

Examples of SF7 entry:

```
(.... (..., P) 2-HE-3,, DA, HE3) angular distribution on <sup>3</sup>He product.
(.... (..., P) 4-BE-9,, DA, RSD) angular distribution on <sup>9</sup>Be product.
```

(.... (..., N+P), DA/DA/DE, N/P/N+P) triple differential cross section as a function of the angle of the emitted neutron and proton and the centre-of-mass energy of the emitted neutron-proton pair.

(20-CA-40 (P, P+X) 2-HE-4,, DA/DE, P/CA40) double-differential cross section with respect to angle of proton and excitation energy of ⁴⁰Ca.

The particle considered should be omitted if there is no ambiguity. For integral data this subfield is in most cases not used.

<u>SF8 Modifier</u>. Contains information on the representation of the data, for example, relative data, fitting coefficients. Code(s) are taken from Dictionary 34. General quantity modifiers, as noted in Dictionary 34, should trail other modifiers.

Data type field

The data type field consists of one subfield.

(reaction, quantity, SF9)

<u>SF9 Data type</u>. Indicates whether the data are experimental, theoretical, evaluated, *etc*. If two or more data types are given, they are each separated by a slash. Code(s) are taken from Dictionary 35. (See **LEXFOR**, **Data Type**).

If this field is omitted, the data are experimental.

Reaction combinations

In order to deal with experimental data sets referring to complex combinations of materials and reactions, the code units defined in this section can be connected into a single machine-retrievable field, with appropriate separators and properly balanced parentheses. In all cases of combined units, parentheses are used in exactly the same manner as in FORTRAN to define algebraic operations. The complete reaction combination must be enclosed in parentheses.

June 2022 6.7

 $^{^{3}}$ For particles heavier than α , codes in the form *Z-S-A-X* have been used in SF7 and may still exist in older entries; currently, short nuclide codes (for exclusive use in REACTION SF7) such as BE10, C14, CA40, LI6 are introduced, and are being added to dictionary 33 as needed.

The permitted separators are:

```
+ ((----)+(----))
                         Sum of 2 or more quantities (see LEXFOR, Sums).
- ((----) - (----))
                         Difference between 2 or more quantities.
* ((----) * (----))
                         Product of 2 or more quantities (see LEXFOR, Products).
/ ((----)/(----))
                         Ratio of 2 or more quantities (see LEXFOR, Ratios).
// ((----) //(----)) Ratio of 2 quantities, where the numerator and denominator
                       refer to different values for one or more independent variables
                       (see Reaction Ratios, page 6.8, and LEXFOR, Ratios).
                         Tautologies (see LEXFOR, Tautologies for usage).
= ((----) = (----))
                         Obsolete, but may be found in older neutron entries. Used
, ((----),(----))
                       for multiple representations of the same quantity, which are
                       now coded using pointers.
```

If a code string is continued onto the next record, a code unit must not be broken⁴, *i.e.*, the separator appears last on the record, with the first parenthesis of the next code unit beginning in column 12 of the next record. Thus blanks may follow a separator if the reaction combination is continued on the next record.

```
Examples: ((92-U-235(N,F),,SIG)/(79-AU-197(N,G)79-AU-198,,SIG))

(((28-NI-58(N,N+P)27-CO-57,,SIG)+(28-NI-58(N,D)27-CO-57,,SIG))/

(13-AL-27(N,A)11-NA-24,,SIG))
```

Reaction ratios

If a reaction combination contains the separator "//", signifying that the numerator and denominator of a ratio have different values for one or more independent variables, then the data table will contain at least one independent variable pair with the data heading extensions –NM and -DN (see Dictionary 24).

Example:

BIB				
REACTION	(((92-U-238(1	N,F)ELEM/MA	SS,CUM,FY,,F	IS)/
	(92-U-238(N, E	E) 42-MO-99,	CUM, FY,, FIS))//
	((92-U-235(N,	F) ELEM/MAS	S,CUM,FY,,MX	W) /
	(92-U-235(N,	E) 42-MO-99,	CUM, FY,, MXW)))
RESULT	(RVAL)			
ENDBIB				
COMMON				
EN-DUM-NM	EN-DUM-DN			
MEV	EV			
1.0	0.0253			
		•	•	

⁴ Except if the individual code unit by itself needs to be broken because of its length, see page 6.1.

6.8 June 2022

ENDCOMMON DATA		# 1	
ELEMENT	MASS	DATA	
NO-DIM ENDDATA	NO-DIM	NO-DIM	

Multiple reaction formalism

If pointers are used with the REACTION keyword, the code fields associated with each pointer may be a reaction unit or a reaction combination⁵. The use of this formalism is restricted to specific classes of data that are subject to the following constraints (see page 5.2 for coding example).

- 1) The incident projectile and the target nucleus are constant.
- 2) Quantities are functions of the same independent variables.
- 3) Quantities are integrally related to each other.

For the specific classes of data that may be coded using the multiple reaction formalism, see **LEXFOR**, **Multiple Reaction Formalism**.

Variable Nucleus

In the case of the processes specified below, the data table may contain yields or production cross sections for several nuclei that are entered as variables in the data table. In this case, SF4 of the REACTION keyword contain one of the following codes:

- if the Z (charge number) of the nuclide is given in the data table.

- if the A (mass number) of the nuclide is given in the data table.

ELEM/MASS - if the Z and A of the nuclide are given in the data table.

The nuclei are entered in the common data or data table as variables under the data headings ELEMENT and/or MASS with the units NO-DIM.

If the data headings ELEMENT and MASS are used, a third field with the data heading ISOMER is used when isomer states are specified:

- 0. = ground state (used only if nuclide has also an isomeric state),
- 1. = first metastable state (or the metastable state when only one is known),
- 2. = second metastable state, *etc*.

Decay data for each entry under ELEMENT/MASS (ISOMER) and their related parent or daughter nuclides may be given in the usual way under the information-identifier keyword DECAY-DATA. Entries under the data headings ELEMENT/MASS (ISOMER) are linked to entries under DECAY-DATA (and RAD-DET, if present) by means of a decay flag (see page 7.6 and **LEXFOR, Flags**).⁶

June 2022 6.9

-

⁵ See page 5.1 for general information on pointers.

⁶ If the half-life is the only decay data given, this may be entered in the data table under the data heading HL, *although this is not recommended*.

Example:

BIB				
REACTION	((, F) ELEM/I	MASS,)		
ENDBIB				
NOCOMMON				
DATA				
EN	ELEMENT	MASS	ISOMER	DATA
MEV	NO-DIM	NO-DIM	NO-DIM	В
•••	61.	148.	0.	•••
•••	61.	148.	1.	
	61.	149.		
•••	62.	149.		

<u>Restrictions of use</u>. Only SF4 may become variable by using this formalism. The variable nucleus formalism may be used when SF3 contains one of the process codes

- X production of the product nuclei specified
- F fission

See also LEXFOR, Reaction Products.

Variable number of emitted particles

If the data table contains yields or production cross sections as a function of the number of secondary particles, and the number of particles is entered as a variable in the data table, SF4 contains the product or particle whose number is measured, and SF5 contains the code NUM.

See also LEXFOR, Particles.

Example:

BIB REACTION	((, X) 1-H-1	l,NUM,SIG)	# # # # # # # # # # # # # # # # # # #
 ENDBIB NOCOMMON DATA			
EN	PART-OUT	DATA	
MEV	NO-DIM	В	
 ENDDATA			

Links between reaction quantity and data headings

The quantity given under the REACTION code string requires the presence, or absence, of certain families of independent variables. The family code for a given data heading is given in Dictionary 24 (see EXFOR/CINDA Dictionary Manual).

The following shorthand is used throughout this section.

- particle is used to mean particle, nuclide or radiation.
- data headings as given are understood to include their derivatives (e.g., for DATA, the headings DATA-CM, DATA-APRX, etc., are also included).

6.10 June 2022

The keyword REACTION defines the data coded in the DATA section under the dependent variable data heading DATA. The independent variables required for each quantity are given, below, according to family code⁷.

- 1. Incident Projectile Energy (Family A) or Incident Projectile Momentum (Family M) is always present except in the following cases when it is forbidden:
 - if SF2 of REACTION contains 0 (zero);
 - if resonance energy is given (see below).

KT, EN-DUMMY, or EN-DUMMY is used when the quantity field contains a spectrum modifier MXW, SPA, FST, FIS, etc.

See also page 7.13, (INC-SPECT), and LEXFOR, Incident-Projectile Energy and Spectrum Average.

- 2. **Resonance Energy (Family C)** is specified for resonance parameters⁸. It is coded either under the data heading EN-RES, or, if coded under REACTION (specified by the code EN given in REACTION SF6), under the heading DATA.
- 3. Secondary Energy (Family E) is coded when:
 - REACTION SF5 contains the modifier code PAR, or
 - REACTION SF6 contains the code DE or SPC.

For specifying the secondary energies of more than one particle, see page 7.9 (EN-SEC), and **LEXFOR**, **Secondary Particles**.

4. Angle of Outgoing Particle (Family G) is coded when REACTION SF6 contains the code DA, except in the case of Legendre or cosine coefficients see below. (For angles in degrees and minutes see page 4.3)

If more than one angle is specified, *e.g.*, double-differential data, DA/DA,N/P, the angles must be given under ANG1, ANG2, *etc.*, in the same order as the particles are specified in REACTION SF7. See also **LEXFOR**, **Angle**.

- 5. Fitting Coefficient Number (Family N) is coded when REACTION SF8 contains a code denoting a fitting coefficient, *e.g.*, LEG or COS. See also LEXFOR, Fitting Coefficients.
- 6. **Half life (Family 6)** is coded if SF4 of the REACTION code contains a product with a metastable state extension (see page 6.2), and the half-life is not coded under DECAYDATA. See also **LEXFOR**, **Half-Lives**.
- 7. Angular Momentum (1) (Family 2) will be coded when:
 - REACTION SF6 contains the code RED.
 - REACTION SF6 contains the code STF.

It is coded either under the data heading MOMENTUM L, or, if coded under REACTION (specified by the code L in REACTION SF6), under the heading DATA. See also **LEXFOR**, **Quantum Numbers**.

June 2022 6.11

-

⁷ See Dictionary 24 for family codes.

⁸ Resonance parameters are indicated using a resonance flag of '.' (period) in Dictionary 236, see EXFOR/CINDA Dictionary Manual).

- 8. **Element (Family I)** will be coded when REACTION SF1 or SF4 contains the code ELEM (see page 6.9).
- 9. **Mass (Family J)** will be coded when REACTION SF1 or SF4 contains the code MASS (see page 6.9).
- 10. **Number of Particles (Family P)** will be coded when REACTION SF5 contains the code NUM (see page 6.10).

Cross references of data heading to family codes

Data heading	Family code9	Family
EN	A	Incident energy
EN-RES	С	Resonance energy
E, E-LVL, etc.	Е	Secondary energy
MOM-SEC	L	Secondary linear momentum
ANG	G	Angle of outgoing particle
ELEMENT	I	Element
MASS	J	Mass
PART-OUT	P	Number of particles
MOM	M	Incident beam linear momentum
NUMBER	N	Coefficient number
HL	6	Half life
MOMENTUM L	2	Angular momentum of resonance

6.12 June 2022

-

⁹ As given by the family flag in Dictionary 24.

Chapter 7

INFORMATION-IDENTIFIER KEYWORDS AND CODING RULES

This section gives detailed rules for the use of the information-identifier keywords and the structure of the codes associated with them. It does not, in general, give any information about specific codes from any dictionary, nor does it go into details of the physics content or additional free text explanations that may be required. For such information, the user should refer to LEXFOR.

The keywords are ordered alphabetically.

The information given under each keyword includes use, plus the following;

- 1. Requirements
- 2. Code format
- 3. Format for 2 or more codes or code strings
- 4. Additional information

See also Chapter 3 for a discussion of codes and free text.

Information identifier categories

Detailed coding rules for each information identifier are given on the following pages. The keywords can be grouped in certain categories, which are shown in the table on the following page.

The second and third columns of the table show that some of the keywords are:

- obligatory: these must be present in either subentry 001 or in all other subentries.
- obligatory, except when not relevant: these must usually be present, however, occasionally they are not relevant and may be absent; see the detailed coding rules.
- obligatory for specific data headings: these must be present when certain data headings are present in the COMMON or DATA section (see the detailed coding rules), otherwise, they are optional.

All other keywords are optional.

June 2022 7.1

Keyword	Presence of keyword is obligatory	Obligatory with data heading
Bibliography	8 1	8
TITLE	except when not relevant	
AUTHOR	always	
INSTITUTE	always	
EXP-YEAR		
REFERENCE	always	
REL-REF		
MONIT-REF		
Data specification		
REACTION	always except when SUPPL-INF is	
	present	
RESULT	when a code exists	
Related data		
MONITOR	except when not relevant	MONIT, etc.
ASSUMED	The second secon	ASSUM, etc.
DECAY-DATA		DECAY-FLAG
DECAY-MON		220.11 12.10
PART-DET		
RAD-DET		
HALF-LIFE		HL1, <i>etc</i> .
ANG-SEC		ANG1, etc.
EN-SEC		E1, etc.
LEVEL-PROP		LVL-FLAG
MOM-SEC		M1, etc.
MISC-COL		MISC, etc.
Physics		,
INC-SOURCE		
INC-SPECT		EN-DUMMY, etc.
SAMPLE		,
SUPPL-INF		
METHOD	↑	
FACILITY	one of these is obligatory except	
ANALYSIS	when SUPPL-INF is present	
DETECTOR	↓	
CORRECTION		
COVARIANCE	except when not relevant	
ERR-ANALYS	_	ERR-*, *-ERR
Other		
ADD-RES		
COMMENT		
CRITIQUE		
FLAG		FLAG
Bookkeeping		
STATUS	except when not relevant	
HISTORY	always	

7.2 June 2022

<u>ADD-RES</u>. Gives information about any additional results obtained in the experiment, but which are not compiled in the data tables.

- 1. Presence is optional. May contain free text or coded information and free text.
- 2. If coded information is given, it may be in either of the general forms with code(s) from Dictionary 20.

<u>ANALYSIS</u>. Gives information as to how the experimental results have been analyzed to obtain the values given under the heading DATA, which actually represent the results of the analysis. See also **LEXFOR**, **Analysis**.

- 1. Must be present when derived data are given (i.e., REACTION SF9 contains DERIV). At least one of the keywords METHOD, FACILITY, DETECTOR, or ANALYSIS must be present with coded information unless SUPPL-INF is present. If an existing code applies, it should be given, otherwise coded information is optional.
- 2. Coded information, if given, may be in either of the general forms with code(s) from Dictionary 23.

<u>ANG-SEC</u>. Gives information about secondary angle and defines secondary angle fields given in the data table. See also **LEXFOR**, **Secondary Particles**.

- 1. Must be present with coded information when the data headings ANG1, ANG2, *etc.*, are used in the data. Otherwise, its presence is optional and free text or coded information, with or without free text, may be given.
- 2. The format of the coded information is: (heading,particle)

Heading Field: the data heading or root¹ of the data heading to be defined.

<u>Particle Field</u>: the particle or nuclide to which the data heading refers. The code is:

either a particle code from Dictionary 33 with a D in the 1st position of the allowed subfields flags,

- or a nuclide coded in the standard format as described on 6.2.
- 3. When more than one secondary angle data heading is to be defined, each must be coded on a separate record, starting in column 12.

```
Example: ANG-SEC (ANG1, N) (ANG2, P) (ANG-RL, N+P)
```

June 2022 7.3

_

¹ Root means that the data heading given will also define the same heading followed by -MIN, -MAX, -APRX, -DN, or -NM.

<u>ASSUMED</u> Gives information about values assumed in the analysis of the data, and about COMMON or DATA fields containing assumed values. See also **LEXFOR**, **Assumed values**.

- 1. Presence is obligatory when assumed values are given in the data under the heading ASSUM or its derivatives and coded information is required, with or without free text. Otherwise, free text information may be given.
- 2. The format of the code is: (heading, reaction, quantity)

Heading field: data heading to be defined.

Reaction field and quantity field: coded as under the keyword REACTION (see Chapter 6).

3. In the case of more than one assumed data heading (ASSUM1, ASSUM2, *etc.*) to be defined, each must be coded on a separate record, starting in column 12.

Example:

```
ASSUMED (ASSUM1,79-AU-197(N,G)79-AU-198,,SIG,,MXW)
(ASSUM2,92-U-235(N,F),,SIG,,MXW)
...
DATA
EN DATA ASSUM1 ASSUM2
...
```

7.4 June 2022

AUTHOR. Gives the authors of the work reported. See also **LEXFOR**, **Author**.

- 1. Presence is obligatory except when it is not available. Must have coded information. For this keyword, a code corresponds to an author's name.
- 2. All names are entered between one set of parenthesis. Blanks are permitted between authors' names (*i.e.*, after a comma), but are not permitted following initials. (For transliteration of authors' names given in Cyrillic characters, see **LEXFOR**, **Author**).
- 3. Authors' names are entered in the normal way of writing a name, *i.e.*, A.B.Name, each name separated by a comma. Hyphenated family names, 2-character initials (as in the transliteration of some Cyrillic characters), and any other deviations from the normal name structure are permitted.

For a family name modified by 'Junior' or 'Senior', Jr or Sr is entered following the family name and separated from it by a blank. Likewise, for a family name modified by a roman number, for example 'II', II is entered following the family name and separated from it by a blank. Initials are, when given, entered before the name.

When initials of compound first names (e.g. Jean-Charles) are coded, the dots after initials are mandatory (e.g. J.-C.). When the first name is abbreviated, the middle name should be also abbreviated, for example J.B.Briggs.

Capitalization of particles should be respected whenever possible as different countries use different convention e.g. 'von' or 'Von' might be used in names. Particles should not be alphabetized e.g. 'v.' used for 'von'.

'et al.' should not be coded. All the codes under the keyword AUTHOR are intended to be the names of authors or groups.

4. When a certain large set of authors is given with its group name (e.g., collaboration, research group), a subset of authors may be given instead of the full set of authors. In this case, the name of the last author must be followed by "+," and the group name.

Examples:

```
AUTHOR (J.Blair Briggs)
AUTHOR (J.B.Briggs)
AUTHOR (R.W.McNally Jr, H.Farrar IV)
AUTHOR (V.Sebastian, L.Weissman, Syafarudin, ISOLDE Collaboration)
AUTHOR (A.B.Smith, C.D.Smith+, nTOF Collaboration)
```

Forbidden:

```
AUTHOR (P.Schwandt and J.Wiggins)
should be coded (P.Schwandt, J.Wiggins)
AUTHOR (P.Schwandt, and J.Wiggins)
should be coded (P.Schwandt, J.Wiggins)
AUTHOR (Penionzhkevich Yu.E.)
should be coded (Yu.E.Penionzhkevich)
AUTHOR (D.R.Mendes Junior)
should be coded (D.R.Mendes Jr)
```

June 2022 7.5

5. Authors' names may be continued on the next record, but names should not be broken, *i.e.*, the last character on the line to be continued should be a comma.

Examples: AUTHOR

AUTHOR (A.B.Jones, L.Poza-Lobo, Ya.M.Ivanov, Ngo-Dinh-Long, A.Morales Amado)

7.6 June 2022

<u>COMMENT</u>. Gives pertinent information that cannot logically be entered under any other of the keywords available. See also **LEXFOR**, **Comments**.

1. Presence is optional. Contains only free text.

<u>CORRECTION</u>. Gives information about corrections applied to the data in order to obtain the values given under DATA. See also **LEXFOR**, **Corrections**.

1. Presence is optional. Contains only free text.

<u>COVARIANCE</u>. Gives covariance information provided by the experimentalist. See also **LEXFOR**, Covariance.

- 1. Presence is optional. Contains free text only which may contain structured information defining the type of covariance data and the related table format as well as the actual covariance or correlation data.
- 2. See Appendix B for details on the covariance data format.

<u>CRITIQUE</u>. Gives comments on the quality of the data presented in the data table. See also **LEXFOR**, **Comments**.

Presence is optional. Contains only free text.

June 2022 7.7

<u>**DECAY-DATA**</u>. Gives the decay data for any nuclide occurring in the reaction measured as assumed or measured by the author for obtaining the data given². See also **LEXFOR**, **Decay Data**.

1. If the keyword RAD-DET is used, an entry should also be made for DECAY-DATA except if neither half-life nor radiation energy nor intensity are given, neither in coded form nor in free text. Also, if decay flags appear in the data section, they must be linked to an entry under DECAY-DATA, see below. Otherwise, its presence is optional, and free text or coded information, with or without free text, may be given.

If the keyword DECAY-DATA is present, the keyword HALF-LIFE may not be used. See also **LEXFOR**, **Half-Lives**.

2. The general format of the coding string consists of three major fields which may be preceded by a decay flag:

((flag)nuclide,half-life,radiation).

Embedded blanks are permitted in the code only at the beginning of a field or subfield. A code string may be broken for continuation onto the next record, but the break must come at the end of a field or subfield, *i.e.*, the comma separating the subfields should be the last character on the line.

Omission of both, half-life field and radiation field, is permitted only if decay data information in free text is following. Otherwise, RAD-DET should be used instead. The same applies if only nuclide and radiation type are given but neither half-life nor radiation energy nor intensity.

<u>Flag</u>. The general format of the code is (n.), where n has a numerical value that also appears in the data section under the data heading DECAY-FLAG. The flag may be omitted, in which case its parentheses are also omitted. See also **LEXFOR**, **Flags**.

<u>Nuclide field</u>. The general format of the code is *Z-S-A-X*, except that when the ground state of a nuclide is given, the use of the extension G is optional, see page 6.2.

<u>Half-life field</u>. Contains the actual half-life of the nuclide specified, coded as a fixed-point number with a decimal point or floating-point number with an exponent (see page 4.2, no blanks permitted), followed by a unit which consists of a code from Dictionary 25 with the dimension TIME; no embedded blanks permitted.

This field may be omitted, in which case the following comma must be included, unless the radiation field is also omitted, in which case the closing parenthesis immediately follows the nuclide.

Examples: 2.45MIN 3.6E+03YR

<u>Radiation field</u>. Consists of three subfields. This field may be omitted, in which case the closing parenthesis immediately follows the half-life. This field may also be repeated, each radiation field being separated by a comma. The absence of any subfield must be indicated by including the separating comma; trailing commas are not included.

<u>SF1</u>. <u>Type-of-radiation</u>. A code from Dictionary 33 with a D in the 1st position of the allowed subfields flags.

7.8 June 2022

_

² Decay data relevant to the monitor reaction are coded under the keyword DECAY-MON, not under DECAY-DATA.

Where two or more different decay modes are possible and are not distinguished in the measurement, two or more codes may be given; each separated by a slash (see Example b, following).

<u>SF2</u>. Energy. The energy (maximum energy for β rays) of the radiation in keV, coded as a fixed-point number with a decimal point (see page 4.2, no blanks permitted); no units are given in the code.

In the case of two or more unresolved decays, two or more energies, or a lower and upper energy limit, are given, each separated by a slash. (See Example f and LEXFOR, Decay Data.)

- <u>SF3. Intensity</u>. The intensity of the observed radiation per decay, coded as a fixed-point number with a decimal point (see page 4.2, no blanks permitted).
- 3. If decay data is given in coded form for more than one nuclide, each is coded on a separate record, starting in column 12.

Examples of coding for DECAY-DATA

- a) DECAY-DATA (40-ZR-89-M) (half-life and radiation omitted) in this case, information on the decay data for the nucleus specified is given in free text)
- b) DECAY-DATA (60-ND-140, 3.3D) (radiation field omitted) (59-PR-140, , B+/EC, , 0.500) (half-life and radiation SF2 omitted)
- c) DECAY-DATA (25-MN-50-G, 0.286SEC, B+, 6610.) (radiation SF3 omitted)
- d) DECAY-DATA (25-MN-50-M, 1.76MIN, DG, 785.,, B+) (two radiation fields, the 2nd with SF2 and SF3 omitted)
- e) DECAY-DATA ((1.)60-ND-138,5.04HR,DG,328.,0.065) (decay flag, all fields and subfields present)
- f) DECAY-DATA (60-ND-139-M, 5.5HR, DG, 708./738., 0.64) (the intensity given is the total intensity of both γ rays)
- g) DECAY-DATA (60-ND-139-G, 30.0MIN, B+,,0.257, DG, 405.,0.055) (two radiation fields)
 (60-ND-139-M, 5.5HR, DG, 738.,0.37, DG, 982.,0.29, (five radiation DG, 708.,0.27, DG, 403.,0.03, B+,,0.006) fields extending over 2 records)

This last example could be entered in the following way for improved readability:

June 2022 7.9

<u>DECAY-MON</u>. Gives the decay data assumed by the author for any nuclide occurring in the monitor reaction used.

- 1. Presence is optional; may only be used if the keyword MONITOR is present. Coded information is obligatory, with or without free text.
- 2. The coding rules for DECAY-MON are exactly the same as those for DECAY-DATA (see preceding), except that the flag field is replaced with a heading field:

((heading)nuclide,half-life,radiation).

<u>Heading field</u>. Contains the data heading of the field in which the monitor value is given. Must be present when the data headings MONIT1, MONIT2, *etc.*, are used in the data set. Otherwise its presence is optional. When the heading is omitted, its parenthesis is also omitted.

- 3. For more than one monitor decay, each is coded on a separate record, starting in column 12. Entries under DECAY-MON and MONITOR may be linked:
 - a) using pointers (see page 5.4, BIB/BIB links)
 - b) using the data headings MONIT1, MONIT2, etc.

Example:

```
DECAY-MON ((MONIT1)26-SC-46-G,83.81D,DG,889.3,0.99984
DG,1120.5,0.99870)
((MONIT2)26-SC-47,3.345D,DG,159.4,0.683)
```

7.10 June 2022

<u>**DETECTOR**</u>. Gives information about the detector(s) used in the experiment. See also **LEXFOR**, **Measurement Techniques**.

- 1. At least one of the keywords METHOD, FACILITY, DETECTOR, or ANALYSIS must be present with coded information unless SUPPL-INF is present. If an existing code applies, it should be given, otherwise coded information is optional.
- 2. If coded information is given it may be in either of the general forms with code(s) from Dictionary 22, but see exception below.
- 3. If one of the codes COIN, TELES, or SPEC is used, then the codes for the detectors used in coincidence, in the telescope, or in the spectrometer system, follow within the same parenthesis.

Example: DETECTOR (COIN, NAICR, NAICR)

In this case any other detectors used are coded on a separate record, starting in column 12.

4. Similarly, the code PS (position-sensitive detector) will be followed by a specific detector code. To denote a position-sensitive solid state detector:

Example: DETECTOR (PS, SOLST)

June 2022 7.11

EN-SEC. Gives information about secondary energies, and defines secondary-energy fields given in the data table. See **LEXFOR**, **Secondary Particles**.

- 1. Must be present when the data headings E1, E2, etc., are used in the data set. Otherwise, its presence is optional and free text or coded information, with or without free text, may be given.
- 2. The format of the coded information is: (heading,particle)

<u>Heading Field</u>. Contains the data heading or the root³ of the data heading to be defined.

<u>Particle Field</u>. Contains the particle or nuclide to which the data heading refers. The code is:

either a particle code from Dictionary 33 with a D in the 1st position of the allowed subfields flags.

- or a nuclide coded in the standard format as described on page 6.2.
- 3. For two or more particle codes, they are separated by a slash, and ordered *lightest* to *heaviest* as for REACTION subfield 3 (see page 6.3). For relative energies of correlated pairs, the separator + is used.

If more than one secondary-energy data heading is defined, each is coded on a separate record, starting in column 12.

```
Example: EN-SEC (E1,G) (E2,N) (E-EXC,3-LI-7) (E-RL,N+6-C-14)
```

7.12 June 2022

_

³ Root means that the data heading given will also define the same heading followed by -MIN, -MAX, -APRX, -DN, or -NM.

<u>ERR-ANALYS</u>. Explains the sources of uncertainties and the values given in the COMMON or DATA sections under data headings of the type ERR- or -ERR. See also **LEXFOR**, **Errors**.

- 1. Presence is obligatory, except when not relevant. May contain free text or coded information with free text. However, coded information is obligatory for the error fields associated to the dependent variable. For the other error fields, coded information is preferably not given when its free text does not add information to the code expansion.
- 2. The coded information is of the form: (heading, minimum value, maximum value, correlation property flag) free text. The absence of any field must be indicated by including the separating comma; trailing commas are not included.

<u>Heading Field</u>. Contains the data heading or the root⁴ of the data heading to be defined.

<u>Minimum Value Field</u> The minimum value is given in per-cent, used to give an uncertainty expressed as a minimum value or the lower limit of a range. A single value is given in this field. This field must not be used when constant or point-wise values are coded in the COMMON or DATA sections.

<u>Maximum Value Field</u> The maximum value is given in per-cent, used to give an uncertainty expressed as a maximum value or the upper limit of a range. A single value is given in this field. This field must not be used when constant or point-wise values are coded in the COMMON or DATA sections.

<u>Correlation Property Field</u> Contains one of the following correlation property flags:

- U: Uncorrelated
- F: Fully correlated
- P: Partially correlated
- C: Correlated (when information is insufficient to determine F or P)

This field is optional. It may be given only when authors give the proper information in the publication.

- 3. If two or more error fields are given, then the data headings are given as codes under this keyword, each on a separate record, starting in column 12, and followed by free text explanation.
- 4. If the uncertainty value is a constant, it must be coded in the COMMON or DATA section. Point-wise values are coded in the DATA section.

June 2022 7.13

_

⁴ Root means that the data heading given also defines the heading preceded by + or -. (e.g., ERR-1 is the root of +ERR-1 and -ERR-1.)

Examples:

```
BIB
ERR-ANALYS
             (ERR-T) Total uncertainty, includes statistical and
                     systematic uncertainties summed in quadrature.
             (ERR-1) Detector efficiency (0.7%);
             (ERR-2) Gamma-ray self-absorption (1%);
             (ERR-3) Cascade gamma coincidence (1%);
             (ERR-4,, 0.5) Sample weight (<0.5%)
             (ERR-S,1.,3.) Counting statistics (1-3\%);
             (MONIT-ERR, 1.5, 3.0) Monitor cross sections (1.5-3.0%)
ENDBIB
COMMON
             ERR-2
                         ERR-3
ERR-1
PER-CENT
             PER-CENT
                         PER-CENT
0.7
             1.
                         1.
ENDCOMMON
DATA
ΕN
             EN-ERR
                         DATA
                                      ERR-T
MEV
            MEV
                         MB
                                      MB
. . .
             . . .
                         . . .
```

```
ERR-ANALYS

(ERR-T,,,P) Total uncertainty

(MONIT-ERR,,,P) Monitor cross section

(ERR-1,,,U) Number of counts (Am)

(ERR-2,,,U) Number of counts (Al)

(ERR-3,,,F) Gamma intensity (Am)

(ERR-4,,,U) Sample mass (Al)

(ERR-5,,,P) Sample mass (Am)

(ERR-6,,F) Efficiency ratio (Al/Am)

(ERR-7,,,F) Decay correction (Am)

(ERR-8,,,U) Secondary neurton correction (Am/Al)
```

See also D.L. Smith and N. Otuka, Nucl.Data Sheets 113(2012)3006, in particular Section V.E with more examples.

7.14 June 2022

- **EXP-YEAR**. Defines the year in which the experiment was performed when it differs significantly from the date of the references given (*e.g.*, classified data published years later).
- 1. Presence is optional, but if present, it must have coded information.
- 2. The format of the code is (YYYY) where YYYY is the year.

Example: EXP-YEAR (1965)

<u>FACILITY</u>. Defines the main apparatus used in the experiment. See also LEXFOR, Measurement Techniques.

- 1. Keyword must be present except when not relevant. At least one of the keywords METHOD, FACILITY, DETECTOR, or ANALYSIS must be present with coded information unless SUPPL-INF is present. Within this restriction, coded information for FACILITY is optional.
- 2. The format of coded information is: (facility, institute).

<u>Facility Field</u>: a code from Dictionary 18. This field must be present.

<u>Institute Field</u>: a code from Dictionary 3, which specifies the location of the facility. This field must be present except when the location is not known.

FLAG. Provides information to specific lines in a data table. See also LEXFOR, Flags.

- 1. Must be present if the data heading FLAG is used in the data table. Otherwise presence is optional (but not meaningful). If present, it must have coded information.
- 2. The format of the code is a fixed-point number (n) that appears in the data section under the data heading FLAG. The code must be followed by free text containing the comment attached to the flag.
- 3. If two or more codes are given, each is coded on a separate record, starting in column 12, followed by a free text explanation of the meaning of the flag.

Example:	BIB		
	FLAG	(1.) Data averaged from 2 runs	
		(2.) Modified detector used at this energy	
	ENDBIB		
	l		
	DATA		
	EN	DATA	FLAG
	KEV	MB	NO-DIM
	1.2	123.	1.
	2.3	234.	- •
	3.4	456.	2.
	ENDDATA	150.	² •
	FNDDATA		

More than one FLAG field may be coded (see Repetition of data headings, page 4.2).

June 2022 7.15

<u>HALF-LIFE</u>. Gives information about half-life values and defines half-life fields given in the data table. See also **LEXFOR**, **Half-lives**.

- 1. Must be present with coded information when the data headings, HL1, HL2, *etc.*, are given in the data set. Otherwise presence is optional. If present may have free text or coded information with or without free text.
- 2. The general coding format is: (heading,nuclide)

<u>Heading field</u>: Data heading to be defined.

Nuclide field: General format of the code is Z-S-A-X, see page 6.2. Permitted nuclei

must be listed in Dictionary 227.

3. If two or more half-lives are given, each is coded on a separate record starting in column 12. See LEXFOR Half-lives for a coding example.

```
Example: HALF-LIFE (HL1, 41-NB-94-G) (HL2, 41-NB-94-M)
```

Note: Decay data, including the half-life, is preferably coded under the keyword DECAY-DATA or DECAY-MON, as appropriate.

HISTORY. Documents the handling of an entry or subentry. See also **LEXFOR**, **History**.

- 1. Presence is obligatory with coded information and with or without free text.
- 2. The general format of the code is: (YYYYMMDDX),

where: YYYYMMDD: date (year,month,day) on which some action was taken on the entry or subentry;

X: a code from Dictionary 15 indicating what action was taken. X may be omitted.

3. Each item of coded information is coded on a separate record, starting in column 12.

```
Example: HISTORY (19940312C) (19960711A) Data units corrected.
```

7.16 June 2022

<u>INC-SOURCE</u>. Gives information on the source of the incident particle beam used in the experiment. See also <u>LEXFOR</u>, <u>Measurement Techniques</u> and <u>Incident-Projectile Energy</u>.

- 1. Presence is optional. May contain either free text, or coded information and free text. This keyword may not be used when 0 (zero) is present in REACTION SF2.
- 2. Coded information, if given, may be in either of the general forms, see page 3.2, with code(s) from Dictionary 19, but see exceptions below.
- 3. a) If the code POLNS is used, the code for the polarized source, if given, must follow within the same set of parenthesis.

```
Example: INC-SOURCE (POLNS, D-T)
```

b.) If the code MPH, followed by the separator = is present, the next field contains a reaction string coded as under the keyword REACTION, SF1-4.

```
Example: INC-SOURCE (MPH=(13-AL-27(N,A)11-NA-24))
```

In both these cases, other sources are coded on a separate record, starting in column 12.

<u>INC-SPECT</u>. Provides information on the characteristics and resolution of the incident-projectile beam. It also explains the values given in the COMMON or DATA sections under data headings of the type -RSL. See also **LEXFOR**, **Incident-Projectile Energy**.

- 1. Must be present when a spectrum average modifier (e.g., MXW, SPA, or FIS) is present in REACTION SF8. See also **LEXFOR**, **Spectrum Average**. Otherwise its use is optional. May contain either free text, or coded information and free text.
- 2. The code, if given, is the data heading or the root⁵ of the data heading to be defined.

```
Example: INC-SPECT (EN-RSL-FW) Energy spread estimated by GEANT4
```

June 2022 7.17

_

 $^{^{5}}$ Root means that the data heading given also defines the heading preceded by + or -. (e.g., EN-RSL is the root of +EN-RSL and -EN-RSL.)

<u>INSTITUTE</u>. Designates the laboratory, institute, or university with which the authors are affiliated. See also **LEXFOR**, **Institute**.

- 1. Presence is obligatory with coded information.
- 2. The coded information is given in either of the general forms, see page 3.2, with code(s) from Dictionary 3.

Where the institute code is less than 7 characters, trailing blanks may be omitted, however, embedded blanks must be included, as they are considered part of the code.

Institute codes may be continued onto the next record(s), but codes should not be broken, *i.e.*, the last character on the line to be continued must be a comma.

3. Certain large collaborations and research groups can be coded with a code instead of numbers of institute codes. (e.g.. 2ZZZNTF for the n TOF collaboration at CERN).

Examples: INSTITUTE (1USAGA, 1USALAS)

INSTITUTE (2FR SAC) INSTITUTE (2ZZZNTF)

7.18 June 2022

<u>LEVEL-PROP</u>. Gives information on the spin and parity of excited states. See also LEXFOR, Flags.

- 1. If a level flag is given in the data set, it must be defined under LEVEL-PROP, see following. Otherwise presence is optional, but, if present, coded information must be given.
- 2. The code string consists of three fields which may be preceded by a level flag:

((flag) nuclide, level identification, level properties)

Embedded blanks are permitted only at the beginning of a field or subfield. If a code string is continued onto the next record, the break must come at the end of a field or subfield, *i.e.*, the comma separating the fields should be the last character on the line.

<u>Flag.</u> Coded as (n.), where n will have a numerical value that appears in the data section under the data heading LVL-FLAG. See also **LEXFOR**, **Flags**.

The flag may be omitted, in which case its parentheses are also omitted. If the flag is omitted, a level identification field must be present.

<u>Nuclide field</u>. Coded is *Z-S-A-X*, except that for the ground state of a nuclide, the use of the extension G is optional, see page 6.2. This field must be present.

<u>Level identification field</u>. Identifies the level for which properties are specified. If the field is not present, its separating comma is omitted. If there is no flag field, a level identification field must be present. The following level identifiers are permitted.

<u>Level Energy</u>. The field identifier (e.g., E-LVL=) followed by the excited state energy in MeV, coded as a fixed-point number with decimal point or floating-point number with an exponent (see page 4.2, no blanks permitted), which also appears in the data section under the data heading (e.g., E-LVL). No units are given in the code.

<u>Level Number</u>. The field identifier LVL-NUMB= followed by the level number of the excited state, n, where n has a numerical value which also appears in the data section under the data heading LVL-NUMB.

<u>Isobaric analog state number</u>. The level identifier IAS-NUMB= followed by the level number of the isobaric analog state, n, where n has a numerical value which also appears in the data section under the data heading IAS-NUMB. See also **LEXFOR**, **Isobaric Analog Resonances**.

<u>Level properties field</u>. One or more properties for the excited state, each preceded by a subfield identification. At least one of the fields must be present. If the field is not present, its separating comma is omitted.

<u>Spin</u>. The field identifier SPIN=, followed by the level spin coded as a fixed-point number with decimal point (see page 4.2, but no blanks permitted). For an uncertain spin assignment, two or more spins may be given, each separated by a slash.

Parity. The field identifier PARITY=, followed by the level parity, coded as +1. or -1.

June 2022 7.19

3. If information on 2 or more levels is given, each is entered in a separate code string, starting in column 12.

Examples:

```
LEVEL-PROP (82-PB-206, E-LVL=0., SPIN=0./1., PARITY=+1.) (82-PB-206, E-LVL=1.34, SPIN=3., PARITY=+1.)

LEVEL-PROP (6-C-12, E-LVL1=4.44, SPIN=2., PARITY=+1.) (8-O-16, E-LVL2=6.05, SPIN=0., PARITY=+1.)

LEVEL-PROP ((1.)82-PB-206, SPIN=0./1., PARITY=+1.) ((2.)82-PB-206, SPIN=3., PARITY=+1.)

LEVEL-PROP (82-PB-207, LVL-NUMB=2., SPIN=1.5, PARITY=-1.)

LEVEL-PROP (23-V-46, IAS-NUMB=0., SPIN=0., PARITY=+1.)
```

7.20 June 2022

<u>METHOD</u>. Describes the experimental technique(s) employed in the experiment. See also **LEXFOR**, **Measurement Techniques**.

- 1. At least one of the keywords METHOD, FACILITY, DETECTOR, or ANALYSIS must be present with coded information unless SUPPL-INF is present. If an existing method code applies, it should be given, otherwise coded information is optional.
- 2. Coded information may be in either of the general forms, see page 3.2, with code(s) from Dictionary 21.

<u>MISC-COL</u>. Defines fields in the COMMON or DATA sections headed by MISC and its derivatives. See also **LEXFOR**, **Miscellaneous Data**.

- 1. Must be present if miscellaneous fields are given in the data table. Otherwise presence is optional. Free text may be given, or coded information plus free text.
- 2. The code is a miscellaneous data heading from Dictionary 24, e.g., MISC.
- 3. If more than one miscellaneous field is given, then the data headings must be given as codes, enclosed in parentheses starting in column 12, followed by free text explanation.

```
Example: MISC-COL (MISC1) Free text describing 1st miscellaneous field (MISC2) Free text describing 2nd miscellaneous field
```

<u>MOM-SEC</u>. Gives information about secondary linear momentum, and defines secondary-momentum fields given in the data table. See also **LEXFOR**, **Secondary Particles**.

- 4. Must be present with coded information when the data headings MOM-SEC1, MOM-SEC2, *etc.*, are used in the data. Otherwise its presence is optional and free text or coded information, with or without free text, may be given.
- 5. The format of the coded information is: (heading,particle)

<u>Heading Field</u>: the data heading or root⁶ of the data heading to be defined.

<u>Particle Field</u>: the particle or nuclide to which the data heading refers. The code is:

either a particle code from Dictionary 33 with a D in the 1st position of the allowed subfields flags,

or a nuclide coded in the standard format as described on 6.2.

6. When more than one linear-momentum data heading is to be defined, each must be coded on a separate record, starting in column 12.

```
Example: MOM-SEC (MOM-SEC1,26-FE-56) (MOM-SEC2,26-FE-57)
```

 $^{^6}$ Root means that the data heading given will also define the same heading followed by -MIN, -MAX, -APRX, -DN, or -NM.

<u>MONITOR</u>. Gives information about the standard reference data (standard, monitor) used in the experiment and defines information coded in the COMMON and DATA sections under the data heading MONIT, *etc.* See also **LEXFOR**, **Standards**.

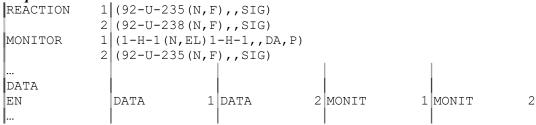
- 1. Presence is obligatory, except when not relevant. Information is entered either as free text, or in coded form with or without free text. However, coded information must be included when the corresponding data is given in the COMMON or DATA sections.
- 2. The general coding format is a REACTION string which may be preceded by a field containing a data heading: ((heading) reaction)

<u>Heading Field</u>. Contains the data heading of the field in which the monitor value is given. Must be present when the data headings MONIT1, MONIT2, *etc.*, are used in the data set. Otherwise its presence is optional. When the heading is omitted, its parenthesis is also omitted.

<u>Reaction Field</u>. The coding rules are identical to those for REACTION, except that subfields 5 to 9 may be omitted when only the reaction is known. (In this case, no monitor information will be given in the COMMON or DATA section).


- 3. In the case of two or more monitors, each is coded on a separate record, starting in column 12. The respective monitor values coded are linked to the monitor codes:
 - a) using pointers (see page 5.3, BIB/DATA Links)

Example:



b) using the data headings MONIT1, MONIT2, *etc*. This formalism is used when two or more monitors are given for one reaction⁷.

Example:



7.22 June 2022

-

⁷ On EXFOR entries compiled before 1985, the heading field was not included in the monitor code string.

<u>MONIT-REF</u>. Gives information about the source reference for the standard (or monitor) data used in the experiment.

- 1. Presence is optional, but, if present, includes coded information. Used only when the keyword MONITOR is present.
- 2. The code contains 3 main fields which may be preceded by a heading field:

((heading)subaccession#,author,reference)

Embedded blanks are not permitted within the code, except within an author's name (see coding rules under AUTHOR, page 7.5).

<u>Heading Field</u>: Data heading of the field in which the standard value is given. Must be present when the data headings MONIT1, MONIT2, *etc.*, are used in the data set. Otherwise its presence is optional. When the heading is omitted, its parenthesis is also omitted.

<u>Subaccession Number Field</u>: Subaccession number for the monitor data, if the data is given in an EXFOR entry. Cnnnn001 refers to the entire entry Cnnnn. Cnnnn000 refers to a yet unknown subentry within the entry Cnnnn. This field may be omitted, but the following comma is always included.

<u>Author Field:</u> The first author (coded as under AUTHOR), followed by "+" when more than one author exists. This field may be omitted, but the following comma is always included.

<u>Reference Field</u>. Must be present. May contain up to 6 subfields. These fields are either coded exactly as under REFERENCE. (See page 7.21 and following), or

(subaccesion#,evaluator,3,code-version,material number,date)

with a code from Dictionary 144 (Data Libraries). The material field is optional; if omitted, the following comma is always included. If the code-version is not known, provide the information in free text under the keyword MONITOR. Format manuals (e.g. ENDF-102) may not be coded under this keyword. Summary reports (e.g. ENDF-201 for the ENDF/B-VI library) may be coded with reference type R when the exact code-version information (e.g. ENDF/B-VI.8) is not available.

Code-version subfield: a code from Dictionary 144, and the version, which may have any format, but may not contain a comma and should comply with official library numbering (see examples in Dictionary 144). This field must always be present. In general, one should use a Roman numeral for versions of the ENDF/B library and Arabic numerals for other libraries and for the release number (e.g. ENDF/B-VII.0, JEFF-3.1, JENDL-4.0).

<u>Material number subfield:</u> numeric field; if omitted, the following comma is always included.

<u>Date subfield:</u> Must be present. Date is taken from Dictionary 144 if it is not given by the author.

- 3. For more than one monitor reference, each is coded on a separate record, starting in column 12. Entries under MONIT-REF and MONITOR may be linked:
 - a) using pointers (see page 5.4, BIB/BIB links)
 - b) using the data headings MONIT1, MONIT2, etc.

Examples:

```
MONIT-REF ((MONIT1)B0017005, J.Goshal, J, PR, 80, 939, 1950)
((MONIT2), A.G.Panontin+, J, JIN, 30, 2017, 1968)

MONIT-REF (,A.G.Panontin+, J, JIN, 30, 2017, 1968)

MONIT-REF (B0016005, J.Goshal, J, PR, 80939, 1950)

MONIT-REF ((MONIT), H.Matsunobu+, 3, JENDL-3.3, ,2002)

MONIT-REF (,L.W.Weston+,3, JEFF-3.1, 9228, 2005)

MONIT-REF (,,3,ENDF/B-VII.0,,2006)
```

7.24 June 2022

<u>PART-DET</u>. Gives information about the particles detected directly in the experiment. Particles detected in a standard/monitor reaction are not coded under this keyword. See also **LEXFOR**, **Particles**.

1. Presence is optional, but, if the particle is not evident from the REACTION code, it must be given, either under this keyword, or under RAD-DET or DECAY-DATA. If the keyword is present, coded information is obligatory.

2. The code is:

- either a code from Dictionary 33 with a D in the 1st position of the allowed subfields flags,
- or for particles heavier than α particles, a code of the form Z-S-A-X (see page 6.2).
- 3. If two or more particles detected, their codes are given in either of the general forms, see page 3.2. Particles detected pertaining to different reaction units within a reaction combination are coded on separate records in the same order as the corresponding reaction units. (See page 6.6 for examples of reaction combinations.)

RAD-DET. Gives information about the decay radiation (or particles) and nuclides observed in the reaction measured. See also **LEXFOR**, **Particles**.

1. If the decay radiation detected is not evident from the DECAY-DATA code, it must be specified either under this keyword, otherwise presence of this keyword is optional. If the keyword is present, it must have coded information, with or without free text.

If this keyword is present the keyword DECAY-DATA must also be present unless no actual decay data information at all can be given (half-life and/or radiation energy and/or radiation intensity, in coded form or in free text).

2. The general format of the code is: ((flag)nuclide, radiation)

<u>Flag Field</u>: a code of the form (n.), where n has the numerical value which appears in the data section under the data heading DECAY-FLAG. This field may be omitted, in which case its' parentheses are also omitted. See also **LEXFOR**, **Flags**.

Nuclide field. A code of the form *Z-S-A-X*, see page 6.2.

<u>Radiation field</u>: One or more codes from Dictionary 33 with a D in the 1st position of the allowed subfields flags, each separated by a comma. This field may be omitted, in which case the closing parenthesis immediately follows the nuclide.

No embedded blanks are permitted in the code.

3. To specify information about two or more nuclides, the information for each nuclide is coded on a separate record, each code starting in column 12. Pointers may be used to link the RAD-DET codes with variable product nuclei coded in the Data Table and with DECAY-DATA codes.

Examples:

```
a.)
    RAD-DET
                  (96-CM-240, A)
b.)
    RAD-DET
                  (25-MN-52-G, DG)
c.)
    RAD-DET
                  (25-MN-52-M, DG, B+)
d.)
    RAD-DET
                  (48-CD-115-G,B-)
                  (49-IN-115-M, DG)
e.)
                 1(94-PU-237-M2,SF)
    RAD-DET
                 2(94-PU-237-M2,SF)
f.)
    RAD-DET
                  ((1.)48-CD-115-G,B-)
                  ((2.)49-IN-115-M,DG)
g.)
    RAD-DET
                  (12-MG-29)
```

REACTION. Specifies the data presented in the DATA section in fields headed by DATA⁸.

- 1. Presence is obligatory with coded information unless SUPPL-INF is present; use of free text is optional.
- 2. See Chapter 6 for detailed coding rules and use.

7.26 June 2022

-

⁸ And similar headings such as DATA-MIN, DATA-MAX, etc.

<u>REFERENCE</u>. Gives information on references that contain information about the data coded. Other related references are not coded under this keyword (see REL-REF, MONIT-REF). See **LEXFOR**, **Reference**.

- 1. Presence is compulsory with coded information, with or without free text.
- 2. The general coding format consists of 3 main fields: (reference type, reference, date). No embedded blanks are allowed

Reference Type: a code from Dictionary 4. Field must always be present.

<u>Reference</u>: up to four subfields depending on reference type; the first subfield is always present. The order of the subfields in the code is fixed, although some subfields may be omitted. If a subfield is omitted, the separating comma is included, except in the case:

- of a parenthesized subfield,
- for certain reference types, when the omitted subfield is the page number.

See reference types on following pages for specific coding rules for each subfield.

<u>Date</u>: code of the form *yyyymmdd* (year, month, day); the month and day may be omitted. Field must always be present.

- 3. Where there is more than one reference, each reference is coded on a separate record, starting in column 12. The main reference is given first.
- 4. If a document has more than one identification, each may be coded within one set of parenthesis, each code being in parentheses and separated from the other codes by '=' (an equal sign). The primary code is given first. (see **LEXFOR**, **Reference** for the definition of primary reference.)

```
Example: ((R, USNDC-7, 143, 197306) = (R, EANDC (US) -181, 143, 197306))
```

If a code string is continued onto the next record, a code unit must not be broken, *i.e.*, the separator appears last on the record, with the first parenthesis of the next code unit beginning in column 12 of the next record.

5. The free text on the record following the closing parenthesis of the code string is reserved for a "mini-comment" giving further information about the reference.

```
Examples: (R, ANL-4567, 196605) Graph only (C, 66PARIS, , 196605) Abstract
```

- 6. In the few cases (particularly with abstracts), when two works start on the same page of a journal or report, the following practice is followed:
 - a) If a paper number or paragraph number is available it is enclosed in parentheses following the page number.

```
Example: (J, XYZ, 9, 999 (1122), 196912) (J, XYZ, 9, 999 (1573), 196912)
```

b) If this is not possible then the order in which they appear on the page is used.

```
Example: (J, XYZ, 8, 888(1), 196911)
(J, XYZ, 8, 888(2), 196911)
```

7. The code string can be followed by its DOI (The Digital Object Identifier) starting from the field identifier #doi in column 12 of the next record, which may not contain free text

```
Example: (J,YF,71,1353,2008) Main publication (J,PAN,71,1325,2008) English translation #doi:10.1134/S1063778808080024
```

8. The issue#, month and day are preferably omitted unless they are essential to identify the article.

Following are the specific coding rules for each reference type.

Type of Reference = A or B or C; Conference Abstracts, Books, or Conferences. The reference field may contain up to 4 subfields: code, volume, part, page (paper number).

General coding forms: (A or B or C,code,volume,(part),page(paper #),date)

<u>Code subfield</u>: contains a code from Dictionary 7 (Conferences) or Dictionary 207 (Books). This field must be present.

<u>Volume subfield</u>: may have any content, except commas or parentheses. If omitted, the absence must be indicated by including the separating comma.

<u>Part subfield</u>: is enclosed in parentheses and may have any content, except commas or parentheses. If omitted, the following comma is also omitted.

<u>Page (paper number) subfield:</u> contains the page number, which may be any contents except commas or parentheses, and/or the paper number, enclosed in parentheses, which may have any content, except commas or parentheses. If omitted, the absence must be indicated by including the separating comma..

Examples:

a) (C, 67KHARKOV, (56), 196702) = 1967 Kharkov Conference Proceedings, paper number 56, February 1967. 1966 Washington Conference Proceedings Volume b) (C,66WASH,1,456,196603) No. 1, page 456, March 1966 Book by Abagian, page 123, published in 1964. c) (B, ABAGJAN, , 123, 1964) Book by Marion, Volume 4, part 1, page 157, d) (B, MARION, 4, (1), 157, 1960) published in 1960. = 1977 Kiev Conference, page and paper number e) (C,77KIEV,,197704) unknown. 1982 Antwerp Conference Proceedings, page 131, f) (C,82ANTWERP,,131,198209) September 1982

<u>Date subfield</u>. For reference type A or C, the date coded must always be the date of the conference itself, not the date of publication of the proceedings. The reason is that sometimes an entry can be made from an abstract or poster obtained at the conference, prior to the publication of proceedings. (However, if the entry is made of proceedings published in a journal or in a regular report series, with reference types J or S, the date of this publication must be used.)

7.28 June 2022

Type of Reference = J or K: Journals or Journal Abstracts. The reference field may contain up to 4 subfields: code, volume, issue#, page(paper #).9

General coding forms: (J or K,code,volume,(issue #),page(paper #),date)

<u>Code subfield</u>: contains a code from Dictionary 5. This field must be present.

<u>Volume subfield</u>: may have any content, except commas or parentheses. If omitted, the absence must be indicated by including the separating comma.

<u>Issue # subfield¹⁰</u>: is enclosed in parentheses and may have any content, except commas or parentheses. If omitted, the following comma is also omitted.

<u>Page (paper #) subfield:</u> contains the page number, which may be any contents except commas or parentheses, and/or the paper #, enclosed in parentheses, which may have any content except commas or parentheses. If omitted, the absence must be indicated by including the separating comma.

Examples:

```
(J, PR, 104, 1319, 1956) = Phys. Rev. volume 104, page 1319, 1956

(J, BAS, 52, (11), 1, 1988) = Bull. Acad. Sci. USSR volume 52, issue 11, page 1, 1988

(J, JNM, 122-123, 1071, 1984) = J. Nucl. Materials volume 122-123, page 1071, 1984

(J, YK, , (1), 69, 1985) = Yad. Konst. No. 1, page 69, 1985

(J, ZNJD, , (1/7), 15, 2002) = Zbirnik Nauk. Inst. Yad. Doslidzhen No. 1 (7), page 15, 2002
```

Type of Reference = P or R or S or X: Progress Reports / Reports / Conference Reports / Preprint. The reference field for reports may contain up to 3 subfields: code number, volume/part, page(paper#).

General coding forms: (P or R or S or X,code-number,(volume/part),page(paper#),date)

<u>Code-number subfield</u>: contains a code from Dictionary 6^{11} , and the number, which may have any format, but may not contain a comma (for example: 3058-39, 4648-MS, 66-12-9, 630-1X-A/PR). The separator between the code and the number is a hyphen. This field must be present.

Compilers should keep a uniform style within a series. For example, insignificant symbols such as distribution codes should be omitted if they are not needed to identify the report (e.g., INDC reports with a few exceptions such as INDC(GER)-35 and INDC(GER)-36).

The hyphen acting as separator is included in Dictionary 6, except when the code itself is 11 characters long. If the code shown on the report cover is longer than 11 characters, a shortened code is entered in the dictionary with free text explanation. As both the code and the report number may contain hyphens, the separator is defined as the first hyphen that is followed by a digit or an opening parenthesis. See also EXFOR/CINDA Dictionary Manual, chapter 3.

⁹ If some subfields cannot be filled for coding of articles in press, compiler may leave them blank. They should be filled as soon as possible when the article is published.

¹⁰ The reference published in a journal can be typically identified without the issue number, but with some exceptions (e.g., some journals published in former USSR. See Dictionary 5).

¹¹ When coming across report codes in Dictionary 6, which differ significantly from what is shown on the report cover, submit an explanation by a memo for inclusion to the dictionary.

<u>Volume or part subfield</u>: may have any content, except commas or parentheses, and is enclosed in parentheses. If omitted, the following comma is also omitted.

<u>Page (paper#) subfield</u>: contains the page number, which may be any contents except commas or parentheses, and/or the paper#, enclosed in parenthesis. If omitted, the following comma is also omitted. If there are two works on a page they may be distinguished as described on preceding page; for example: 123(1) and 123(2).

Examples:

- a) (R, UCRL-5341, 195806) = UCRL report number 5351, published in June 1958.
- b) (R, JINR-P-2713, 196605) = Dubna report, series P, number 2713, published in May 1966.
- c) (P, WASH-1068, 185, 196603) = WASH progress report number 1068, page 185, published in March 1966.
- d) (R, BNL-325, (2A), 1966) = a well-known, example for the Volume or Part field
- e) (R, EANDC-5, (2), (3), 1965) = EANDC report number 5, volume 2, paper number 3, published in 1965
- f) (X, JINR-E6-2004-7, 2004) = Dubna report, series E6, number 2004-7, published in 2004 as preprint.
- g) (X, NUCL-EX-0703035, 2007) = Corenell Univ. preprint, series nucl-ex, number 0703035, published in 2007

Type of Reference = T or W: Thesis or Private Communication. The reference field may contain up to 2 subfields: author, page

General coding forms: (W or T,author,page,date)

Author subfield: contains family name of the first author. This field must be present.

Page subfield: alphanumeric field. If omitted, the following comma is also omitted.

Examples:

- a) (W, BENZI, 19661104) = private communication from Benzi received on November 4, 1966.
- b) (T, ANONYMOUS, 58, 196802) = thesis by Anonymous, page 58, published in February 1968.

7.30 June 2022

<u>REL-REF</u>. Used to give information on references related to, but not directly pertaining to, the work coded. See also **LEXFOR**, **Reference**.

- 1. Presence is optional, but, if present, will have coded information, with or without free text.
- 2. The general format of the code contains four main fields:

```
(code, subaccession#, author, reference).
```

Embedded blanks are not permitted within the code.

Code field: code from Dictionary 17. This field must be present.

<u>Subaccession# field</u>: EXFOR subaccession number for the reference given, if it exists. Cnnnn001 refers to the entire entry Cnnnn. Cnnnn000 refers to a yet unassigned subentry within the entry Cnnnn. This field is optional; if omitted, the following comma is always included.

<u>Author field</u>: first author, coded as under AUTHOR, followed by + when more than one author exists. This field is optional; if omitted, the following comma is always included.

<u>Reference field</u>: Must be present. The coding rules of this field are exactly same as those for the Reference field of MONIT-REF.

Example:

```
(C, B9999001, A.B. Name+, J, XYZ, 5, (2), 90, 197701)
```

RESULT. Describes commonly used quantities that are coded as REACTION combinations.

- 1. Presence is obligatory when relevant, and must contain coded information.
- 2. Contains a code from Dictionary 37, with or without free text. Only one code is entered for each Reaction Combination.

```
Example: REACTION (((92-U-238(N,F)ELEM/MASS,CUM,FY,,FIS))/
(92-U-238(N,F)42-MO-99,CUM,FY,,FIS)))/
((92-U-238(N,F)ELEM/MASS,CUM,FY,,MXW))
(92-U-238(N,F)42-MO-99,CUM,FY,,MXW)))
RESULT (RVAL)
```

3. If more than one code is entered, each will be on a separate record, preceded by the relevant pointer.

SAMPLE. Used to give information on the structure, composition, shape, *etc.*, of the measurement sample.

- 1. Must be present and must contain coded information when (1) the data modifier RAB is coded under the keyword REACTION and (2) the isotopic abundances adopted by the author are known. Otherwise, its presence is optional and free text or coded information, with or without free text, may be given.
- 2. The general format of the code is : (nuclide, abundance)

Nuclide field: The general format of the code is *Z-S-A-X*.

<u>Abundance field:</u> The field identifier NAT= or ENR= followed by the isotopic abundance of the natural or enriched sample normalized to 1, respectively. A constant abundance assumed by the author for obtaining the data is coded as a fixed-point number with a decimal point or floating-point number with an exponent (see page 4.2, no blanks permitted). Abundance ranges may be given in free text, in such cases the coded must not be present.

Example:

```
SAMPLE (22-TI-47,NAT=0.0744)
Normalized to the number of Ti-47 nuclei

SAMPLE (22-TI-46,ENR=0.955)
(22-TI-48,ENR=0.035)
```

7.32 June 2022

STATUS. For use of this keyword see **LEXFOR**, **Status**.

- 1. Presence is obligatory when relevant. May contain free text or coded information, with or without free text.
- 2. The coded information is entered in:
 - (a) either of the general forms with codes from Dictionary 16.
 - (b) or as coded information with two fields: (code,subaccession#)

Code Field: code from Dictionary 16.

<u>Subaccession# Field</u>: cross-reference to an EXFOR subaccession number. *Cnnnn*001 refers to the entire entry *Cnnnn*. *Cnnnn*000 refers to a yet unassigned subentry within the entry *Cnnnn*. This field is only permitted for the codes with the subaccession number field flag R or S in Dictionary 16 (e.g., COREL, DEP).

The subaccession number field is always included for these codes, with the following exceptions:

- the codes SPSDD and OUTDT, where, in some cases, no cross-reference may exist.
- older subentries for which this field was not entered.

Example:

```
STATUS (SPSDD, 10048009) - this subentry is superseded by subentry 10048009.
```

3. For case 2.b, if more than one status code or a cross-reference to more than one subaccession number is given, each is coded on a separate record, starting in column 12.

Examples:

```
STATUS (DEP,12345002)
(DEP,12345004)
STATUS (DEP,34567004)
(APRVD)
```

4. For use of the code DEP see LEXFOR, Dependent Data. For others, see Status.

<u>SUPPL-INF</u>. Provides a voluminous supplemental information which characterizes a data set in another subentry.

- 1. Contains a code from Dictionary 38 with free text.
- 2. The subentry having this keyword must be referred by another subentry by a status code SUPPL.
- 3. The subentry having this keyword must be with NOCOMMON and NODATA, and without keywords other than STATUS and HISTORY.

Example:

```
SUPPL-INF (INCSP) 7Li(p,n)7Be neutron spectrum calculated by EPEN SIPPL-INF (RESFN) Resolution function extracted from SAMMY input
```

<u>TITLE</u>. Used to enter a title for the work referenced. See **LEXFOR**, **Title**.

1. Presence is obligatory except when not relevant. Information is given in free text only.

7.34 June 2022

Chapter 8

UPDATING AND ALTERATIONS

Alterations to EXFOR entries

Alterations to EXFOR entries are normally transmitted only by the centre responsible for those entries (see also NRDC Protocol).¹

When an entry is altered, those subentries that have been altered will be retransmitted, accompanied by the retransmission of the first subentry (SAN=1). The minimum unit transmitted is a subentry (not just the altered records). Those subentries that are not altered need not be included on the transmission file. The appropriate ENTRY and ENDENTRY records are included.

Serious corrections (e.g., those involving changes to the data or to the essential information-identifier keywords, such as REACTION, MONITOR) will be transmitted as quickly as possible.

Subentries added to a previously transmitted entry are transmitted accompanied only by the first subentry; other unchanged subentries need not be transmitted.

All corrections must be properly marked with alteration flags. The alteration flag is used to inform other centres when an alteration procedure has been performed on an entry.

Alteration flags are not accumulated over a number of transmissions (*i.e.*, alter flags are set only to indicate those subentries which have been altered since the last time the work was transmitted). Therefore, all flags are considered, at least conceptually, reset to blank after the work has been transmitted. The procedure that is actually carried out at each centre of course depends upon the use that the centre intends to make of the information conveyed by the alteration flag.

All corrections will be documented with an appropriate entry under HISTORY. HISTORY entries are accumulated, so that all changes made to an entry since its compilation are kept on record.

See also LEXFOR, History.

January 2011 8.1

-

¹ The NRDC may, however, agree to certain exceptions, e.g. performing certain corrections centrally on the common EXFOR master file, with proper procedures and information of the responsible centre.

Deletion of individual subentries

If a subentry is to be deleted, a NOSUBENT record (with the appropriate subaccession number) is transmitted, together with the first subentry and a HISTORY entry giving the reason for the deletion. This will have the effect of deleting this subentry from the master file, while the rest of the entry (all other subentries) will not be affected.

The subaccession number of a deleted subentry may never be used for another data set.

Example: Deletion of subentry 5, while no other changes are made to the entry

```
ENTRY C 00000 20081110 SUBENT C 0000001 20081110 ............

HISTORY (19990524C) N.K. (20081110A) Subentry 5 deleted because of duplication ENDSUBENT NOSUBENT 00000005 ENDENTRY
```

Special case: If a series of subentries (X through Y) have been combined into one subentry, the new subentry X will contain all combined data, while subentries X+1 through Y will be deleted as described above. An entry should be made under HISTORY in the combined subentry.

Example: Combination of subentries 23 – 25 into new subentry 23

```
ENTRY
                 00000
                         20081110
SUBENT
              00000001
                         20081110
HISTORY (19990512C) N.K.
           (20081110A) Subentries 23-25 combined
ENDSUBENT
SUBENT C
              00000023
                         20081110
... (combined data)
HISTORY (20081110A) Data from tables 4,5 of main ref. added
ENDSUBENT
NOSUBENT
NOSUBENT
            00000024
             00000025
ENDENTRY
```

Deletion of entries

If an entire entry is to be deleted, NOSUBENT records must be included for each subentry that has been previously transmitted, except for subentry 1. Subentry 1 will be kept on the file for the record. Not all keywords must be retained; in general, the following information-identifier keywords must be included (left) in the BIB section: REFERENCE, TITLE, AUTHOR, INSTITUTE, and HISTORY.

An entry is made under HISTORY, with the date of deletion and the code D. Free text information giving the reason for the deletion must be included.

The accession number of a deleted entry may never be used for another data set.

8.2 January 2011

Example:

ENTRY	C C0615	20080129
SUBENT	C C0615001	20080129
BIB	12	19
INSTITUTE	(1USAPTN)	
REFERENCE	(J,PR,167,10	70,196803)
	(T, CRAWLEY, 1	965)
AUTHOR	(G.M.CRAWLEY	,G.T.GARVEY)
TITLE	Inelastic Sc	attering in the 2s-1d Shell. Odd-A Nuclei.
FACILITY	(CYCLO, 1USAF	TN)
STATUS	Data taken f	rom thesis.
HISTORY	(20000329C)	VM
	(20080128D)	Entry deleted. Duplication with C0828
ENDBIB		
NOCOMMON		
ENDSUBENT		
NOSUBENT		20080129
NOSUBENT	C0615003	20080129
NOSUBENT	C0615004	
NOSUBENT	C0615005	
NOSUBENT	C0615006	
NOSUBENT	C0615007	
NOSUBENT	C0615008	
NOSUBENT	C0615009	
NOSUBENT	C0615010	
NOSUBENT	C0615011	20080129
ENDENTRY		

Alteration flags on ENTRY and SUBENT records

Alteration flags in retransmitted entries/subentries must be given on the entry/subentry level, i.e. in **col. 11** of the **ENTRY** and **SUBENT records**.

Alteration	Flag in col.11 ENTRY/SUBENT record
None (first transmission)	(blank)
Changed	C (also when NOSUBENT is replaced by SUBENT)
Inserted	I (SUBENT only)
Deleted	(No flag, SUBENT replaced by NOSUBENT)

If any subentry of a transmitted entry has an alteration flag, the ENTRY record must be flagged with C.

All transmitted alterations must be recorded in a HISTORY entry, giving not only the date of the alteration but also the main changes made.

Note: Until December 2007, alteration flags were used on record level. These old-style alteration flags are now optional. They are summarized on the next page.

January 2011 8.3

Alteration flags on record level (Optional)

The following alter flags are used in column 80 to indicate an alteration:

- C The record flagged has been corrected. When a subentry is updated, the flag C is also added to the ENTRY and SUBENT records and the date of last updated is changed (N2 field, see pages 2.2 and 2.3).
- D A record or records has been deleted following the record flagged.
- I The record flagged has been inserted. When an entire subentry is inserted, the flag I is attached to the SUBENT record, and only the SUBENT.
- T Two updates have occurred as follows:
 - a) the record flagged has been inserted or corrected and
 - b) a record or records has been deleted following the record flagged.
- R The record flagged is a replacement. This is used when a large block of records is revised, *e.g.*, the complete BIB section or a section of the data table. The flag R appears in each replacement record or in the first record of a series of replacement records. An entry is made under the information identifier HISTORY explaining the alteration.
- * The entry or subentry has been deleted (used only on an ENTRY or SUBENT record).

8.4 January 2011

Appendix A

Example of an EXFOR Entry

This appendix contains an example of a complete entry in the EXFOR format.

August 2015 A.1

TRANS	x023	20000424				x005500000000
ENTRY	X0055					x005500000001
SUBENT	x0055001	20000424				X005500100001
BIB	11	20000121				X005500100001
INSTITUTE	(1USAPEN, 4					X005500100002
REFERENCE		,2549,1994) E)			X005500100003
i				C Damman	N 147	i i
AUTHOR			, D.R.Bentor			X005500100005
	i .		urgatroyd, 🛚	K.Ll, V.Z.GO	laberg,	X005500100006
	M.S.Golovk				-	X005500100007
TITLE			luster trans	ster by angu	lar	X005500100008
		n measureme	ents			X005500100009
FACILITY	(VDGT, 1USA					X005500100010
SAMPLE	•	_	lf-supportir	ng 12C targe	t used.	X005500100011
METHOD	(BCINT, SIT					X005500100012
DETECTOR			re momentum	analyzed in	a double	X005500100013
			ectrometer.			X005500100014
			were detect			X005500100015
	-		ded position			X005500100016
	detector c	overed with	h a Ta foil	to stop bea	m	X005500100017
	particles	that other	wise might s	strike the d	etector.	X005500100018
ADD-RES	(COMP).Dis	torted Wave	e Born Appro	ximation an	d Hauser	X005500100019
	Feshbach F	ormalism.				X005500100020
STATUS	(APRVD) Ap	proved by a	author, 5 Ap	oril 2000.		X005500100021
HISTORY	(20000327C)				X005500100022
ENDBIB	20	0				X005500100023
NOCOMMON	0	0				X005500100024
ENDSUBENT	23	0				X005500199999
SUBENT	X0055002	20000424				X005500200001
BIB	6	15				X005500200002
REACTION	(6-C-12(7-	N-14, D+A) 10	0-NE-20, PAR,	DA/DA,D/D+A	REL)	X005500200003
EN-SEC	(E-EXC1, 12			•		X005500200004
	(E-EXC2,10					X005500200005
			n incident k	eam and deu	terons.	X005500200006
			n deuterons			X005500200007
DETECTOR	j.	_	subdivided i			X005500200008
			ngles. Each			x005500200009
	i		arated from			X005500200010
		wide inact:		,	5	X005500200011
ERR-ANALYS			ty read from	n figures		X005500200012
						x005500200012
FLAG	(ANG2-ERR) Data-point reader uncertainty. (1.) Data taken with the annular detector.				X005500200013	
1 11/10			position se		in	X005500200011
	detectors.	cancii wicii	PODICION BO	SHOTELVE BEL	- P	X005500200016
STATUS		ta scanned	from Fig.3	in reference		x005500200010
ENDBIB	15	0	-	TIL TOTETELLO	•	X005500200017
COMMON	4	3			# ************************************	X005500200019
ANG1	E-EXC1	E-EXC2	ANG2-ERR			X005500200019 X005500200020
ADEG	MEV	MEV	ADEG			X005500200020 X005500200021
	13.45		0.4			: :
0.	1	0.	0.4			X005500200022
ENDCOMMON	5	0 95	# # # # # # # # # # # # # # # # # # #			X005500200023 X005500200024
DATA	-					
EN	ANG2-CM	DATA	DATA-ERR	FLAG		X005500200025
MEV	ADEG	ARB-UNITS	ARB-UNITS	NO-DIM		X005500200026
33.	8.0	71.	16.	1.		X005500200027
33.	11.3	34.	8.	1.		X005500200028
33.	14.5	35.	7.	1.		X005500200029
33.	16.7	30.	4.	2.		X005500200030
33.	17.3	26.	5.	1.		X005500200031
	100.0	11 0	4.0	•••		V00EE00000075
33.	108.0	11.0	4.0	2.		X005500200075

A.2 August 2015

EXFOR Formats Manual

42.						
42.	42.	11.4	28.0	4.	1.	x005500200076
42.	42.	15.9	17.7	2.	1.	x005500200077
## Application	42.	17.7	18.7	2.5	2.	X005500200078
42.	42.	19.9	16.7	1.8	1.	x005500200079
ENDDATA						
ENDSUBENT	42.	112.7	5.9	1.5	2.	X005500200122
SUBENT X0055003 20000424 X005500300001 X005500300002 X005500300002 X005500300002 X005500300003 X005500300003 X005500300003 X005500300003 X005500300004 X005500300005 X005500300005 X005500300005 X005500300005 X005500300005 X005500300006 X005500300006 X005500300006 X005500300006 X005500300006 X005500300006 X005500300006 X005500300007 X005500300006 X005500300010 X005500300010 X005500300010 X005500300011 X005500300011 X005500300013 X005500300014 X005500300014 X005500300015 X005500300016 X005500300016	ENDDATA	97	0			X005500200123
BIB REACTION (6-C-12(7-N-14,D+A)10-NE-20,PAR,DA,D) X005500300002 X005500300003 X005500300003 X005500300005 X005500300005 X005500300005 X005500300005 X005500300006 X005500300006 X005500300006 X005500300006 X005500300006 X005500300006 X005500300006 X005500300006 X005500300006 X005500300008 X005500300008 X005500300008 X005500300008 X005500300008 X005500300009 X005500300009 X005500300009 X005500300009 X005500300009 X005500300009 X005500300001 X005500300010 X005500300010 X005500300011 X005500300012 X005500300012 X005500300012 X005500300014 X005500300015 X005500300015 X005500300016 X005500300018 X005500300018 X005500300018 X005500300018 X005500300018 X005500300018 X005500300018 X005500300018 X0055003000020 X005500300018 X0055003000020 X0055003000000 X0055003000000 X005500300000 X0055003000000 X0055003000000 X0055003000000 X0055003000000 X0055003000000 X0055003000000 X0055003000000 X0055003000000 X00550030000000000000000000000000000000	ENDSUBENT	122	0			X005500299999
REACTION (6-C-12(7-N-14,D+A)10-NE-20,PAR,DA,D)	SUBENT	X0055003	20000424			X005500300001
ERR-ANALYS	BIB	3	3			x005500300002
STATUS	REACTION	(6-C-12(7-	N-14, D+A) 10)-NE-20, PAR,	DA, D)	x005500300003
STATUS	ERR-ANALYS	(DATA-ERR)	Relative u	uncertainty	given.	X005500300004
COMMON E - EXC S	STATUS					X005500300005
EN	ENDBIB	3				X005500300006
MEV MEV 13.45 X005500300009 ENDCOMMON 3 X005500300010 X005500300010 DATA 3 5 X005500300012 ANG DATA DATA-ERR X005500300013 ADEG MB/SR PER-CENT X005500300015 6.01 0.39 10. X005500300015 12.3 0.40 10. X005500300017 30.4 0.28 11. X005500300018 36.5 0.27 11. X005500300019 ENDDATA 7 X005500300019 ENDSUBENT 19 X005500300019 SUBENT X0055004 20000424 X005500400001 BIB 4 4 X005500400001 REACTION (6-C-12 (7-N-14, D+A) 10-NE-20, PAR, SIG) X00550040000 ANALYSIS (INTAD) X005500400000 ERR-ANALYS (DATA-ERR) Absolute uncertainty given. X005500400000 STATUS (DEP, X0055003) Data taken from text in reference. X005500400000	COMMON	2	3			x005500300007
33.	EN	E-EXC				X005500300008
ENDCOMMON 3	MEV	MEV				x005500300009
DATA ANG ANG ADEG MB/SR PER-CENT 6.01 0.39 10. 12.3 0.40 10. 18.3 0.27 11. 30.4 0.28 31. 36.5 0.27 11. ENDDATA SUBENT SUBENDATA SUBENT	33.	13.45				x005500300010
ANG	ENDCOMMON	3				X005500300011
ADEG	DATA	3	5			x005500300012
Colimor	ANG	DATA	DATA-ERR			x005500300013
12.3	ADEG	MB/SR	PER-CENT			x005500300014
18.3	6.01	0.39	10.			X005500300015
30.4 0.28 11.	12.3	0.40	10.			x005500300016
36.5 0.27 11.	18.3	0.27	11.			x005500300017
ENDDATA 7 19	30.4	0.28	11.			x005500300018
ENDSUBENT 19 X0055004 20000424 X005500400001 BIB 4 4 X005500400002 REACTION (6-C-12(7-N-14,D+A)10-NE-20,PAR,SIG) X005500400003 ANALYSIS (INTAD) X005500400004 ERR-ANALYS (DATA-ERR) Absolute uncertainty given. X005500400005 STATUS (DEP,X0055003) Data taken from text in reference. X005500400006 ENDBIB 4 X005500400007 NOCOMMON 0 0 X005500400008 DATA 4 1 X005500400009 EN E-LVL DATA DATA-ERR X005500400010 MEV MB MB X005500400011 33. 13.45 3.6 0.5 X005500400012 ENDDATA 3 X005500400013 X005500400013 ENDSUBENT 12 X005500499999 ENDENTRY 4 X005500499999	36.5	0.27	11.			x005500300019
SUBENT X0055004 20000424 X005500400001 BIB 4 4 X005500400002 REACTION (6-C-12(7-N-14,D+A)10-NE-20,PAR,SIG) X005500400003 ANALYSIS (INTAD) X005500400004 ERR-ANALYS (DATA-ERR) Absolute uncertainty given. X005500400005 STATUS (DEP,X0055003) Data taken from text in reference. X005500400006 ENDBIB 4 X005500400007 NOCOMMON 0 X005500400008 DATA 4 1 EN E-LVL DATA DATA-ERR X005500400010 MEV MB MB X005500400011 33. 13.45 3.6 0.5 X005500400012 ENDDATA 3 X005500400013 X005500400013 ENDSUBENT 12 X005500499999 ENDENTRY 4 X005500499999	ENDDATA	7				X005500300020
BIB 4 4 4 X005500400002 REACTION (6-C-12(7-N-14,D+A)10-NE-20,PAR,SIG) X005500400003 X005500400004 ERR-ANALYS (DATA-ERR) Absolute uncertainty given. X005500400005 STATUS (DEP,X0055003) Data taken from text in reference. X005500400006 ENDBIB 4 X005500400007 NOCOMMON 0 X005500400008 DATA 4 1 EN E-LVL DATA DATA-ERR MEV MB MB X00550040001 STATUS 3.6 0.5 X00550040001 ENDDATA 3 X00550040001 X00550040001 ENDSUBENT 12 X00550040001 X00550040001 ENDENTRY 4 X00550040001 X00550040001		19				x005500399999
REACTION (6-C-12(7-N-14,D+A)10-NE-20,PAR,SIG) X005500400003 X005500400004 ERR-ANALYSIS (INTAD) X005500400004 X005500400004 ERR-ANALYS (DATA-ERR) Absolute uncertainty given. X005500400005 XTATUS (DEP,X0055003) Data taken from text in reference. X005500400006 ENDBIB 4 X005500400007 X005500400007 X005500400008 DATA 4 1 X005500400009 EN E-LVL DATA DATA-ERR X005500400010 X005500400010 X005500400011 X005500400011 X005500400011 X005500400012 ENDDATA 3 X005500400013 X005500400013 ENDSUBENT 12 X005500499999 ENDENTRY 4		X0055004	20000424			
ANALYSIS (INTAD) ERR-ANALYS (DATA-ERR) Absolute uncertainty given. (DEP,X0055003) Data taken from text in reference. X005500400005 X005500400006 X005500400006 X005500400007 X005500400007 X005500400008 DATA		_	-			
ERR-ANALYS (DATA-ERR) Absolute uncertainty given. STATUS (DEP,X0055003) Data taken from text in reference. ENDBIB 4 X005500400006 NOCOMMON 0 0 0 X005500400008 DATA 4 1 X005500400009 EN E-LVL DATA DATA-ERR X005500400010 MEV MB MB X005500400011 33. 13.45 3.6 0.5 X005500400012 ENDDATA 3 X005500400013 ENDSUBENT 12 X00559999999999999999999999999999999999			N-14, D+A) 10)-NE-20, PAR,	SIG)	
STATUS (DEP,X0055003) Data taken from text in reference. X005500400006 ENDBIB 4 X005500400007 NOCOMMON 0 0 DATA 4 1 EN E-LVL DATA DATA-ERR MEV MB MB 33. 13.45 3.6 ENDDATA 3 X005500400012 ENDSUBENT 12 X005500499999 ENDENTRY 4 X0055999999999		1 '				1
ENDBIB 4 X005500400007 NOCOMMON 0 X005500400008 DATA 4 1 EN E-LVL DATA DATA-ERR MEV MB MB X005500400011 33. 13.45 3.6 0.5 X005500400012 ENDDATA 3 X005500400013 X005500499999 ENDSUBENT 12 X005599999999 ENDENTRY 4 X0055999999999						
NOCOMMON 0<		(DEP, X0055	003) Data t	aken from t	ext in reference	
DATA 4 1 X005500400009 EN E-LVL DATA DATA-ERR X005500400010 MEV MEV MB MB X005500400011 33. 13.45 3.6 0.5 X005500400012 ENDDATA 3 X005500400013 ENDSUBENT 12 X005500499999 ENDENTRY 4 X0055999999999						
EN E-LVL DATA DATA-ERR X005500400010 MEV MEV MB MB X005500400011 33. 13.45 3.6 0.5 X005500400012 ENDDATA 3 X005500400013 ENDSUBENT 12 X005500499999 ENDENTRY 4 X0055999999999	NOCOMMON					
MEV MEV MB MB X005500400011 33. 13.45 3.6 0.5 X005500400012 ENDDATA 3 X005500400013 ENDSUBENT 12 X005500499999 ENDENTRY 4 X005599999999		_				I
33. 13.45 3.6 0.5 X005500400012 ENDDATA 3 X005500400013 ENDSUBENT 12 X005500499999 ENDENTRY 4 X0055999999999		1	P .			
ENDDATA 3 X005500400013 ENDSUBENT 12 X005500499999 ENDENTRY 4 X0055999999999	i	i	i.	i i		i i
ENDSUBENT 12 X005500499999 ENDENTRY 4 X005599999999			3.6	0.5		
ENDENTRY 4 X005599999999		i				i
		1				•
ENDTRANS Z99999999999999999999999999999999999		i				
	ENDTRANS	1				Z99999999999

August 2015 A.3

(Blank page)

A.4 August 2015

Appendix B

COVARIANCE DATA FORMAT

Covariance data may be stored in an EXFOR file under the keyword COVARIANCE. These covariance data can describe several types of correlations including: correlations between data measured on different energies (correlations between experimental points and energy intervals); correlations between data of different reactions; correlations between Legendre coefficients of angular distributions; full and fractional, covariance and correlation matrices.

Covariance information is placed in free text starting from column 13 under the keyword COVARIANCE using the following conventions. The text describes and stores one-dimensional arrays X_i , Y_j and two-dimensional arrays with covariance or correlation matrices $Z_{i,j}(X_i,Y_j)$. For every array X, Y, Z the following information should be given in two parts:

- 1. Code (Descriptor): a text enclosed in parentheses and having four parameters separated by commas: (1) type and (2) length of array, (3) units and (4) data type
- 2. Data array: lines following the Code with real numbers separated by blanks or text lines with leading index

(Note that the codes (descriptors) used under the keyword COVARIANCE start with an opening parenthesis in col. 13. This is different from coded information used under other keywords which starts in col. 12.)

Code (Descriptor) should have four parameters:

- 1. Type of array: "X", "Y", "Z", "XY" (when x-grid equals to y-grid), "ZP" for fractional matrix
- 2. Length of array: number of elements of the array following the line with the code. If X is equals to Y and LZ=(LX*(LX+1))/2, then the matrix is considered as symmetric squared matrix given as lower triangle
- 3. Units of the following data array. It can be "PER-CENT" and "NO-DIM" for matrices, MeV for energy array. Value "N" is used as indication that the following array of X or Y will be given as text lines.
- 4. Type of data with optional data specification.
 - 1) Data types: "COR" correlation matrix, "COV" covariance matrix, "EN" incident energy, etc.
 - 2) Data specification is separated by ":" from the type and used to specify type of partial information for fractional matrices, such as: name of uncertainty, incident energy for Legendre coefficients

August 2015 B.1

Data arrays

- 1. Numerical array: data values separated by space (one or more symbols '0x20'):
 - 1) length of a single data value is not fixed;
 - 2) number of values in one text line is not specified;
 - 3) decimal point "." can be dropped
- 2. Text array (used only for X and Y)
 - 1) Consists of the lines: one line for one element of array
 - 2) One line contains the pair: <index> space <text>
 - 3) < index> is sequential number from 1 to the length of array
 - 4) $\langle text \rangle$ is any text

Typical cases

1. Energy-energy correlations

For example, we have correlation matrix for a dataset with four experimental data points measured on four incident energies. Matrix 4×4 is symmetric and given in per-cents, energy is given in MeV. This can be coded as:

```
1 (XY, 4, EN, MEV)

2 0.597 0.797 0.898 0.906

3 (Z, 10, COR, PER-CENT)

4 100

5 46 100

6 40 32 100

7 56 43 37 100
```

Line-1. Code (XY, 4, MEV, EN) means: two independent variables are equal and given below as array with 4 elements; it is array with energy given in MeV.

Next line has four real numbers present 4 energies.

Line-3. Code (Z, 10, PER-CENT, COR) means: several following lines will contain array with 10 elements which is correlation matrix given in per-cents. Comparing lengths of X, Y and Z arrays we can see that Z array is given as lower triangular matrix, 10=4*(4+1)/2. If it would be given as squared matrix, array Z would contain 16 elements.

Lines 4 to 7 contains real numbers – correlation coefficients.

Because number of values in one line and format and precision of data are not specified, equivalent presentation can be given differently, for example:

```
1 (XY,4,MEV,EN)

2 0.597 797e-3

3 0.898 0.906

4 (Z,10,PER-CENT,COR)

5 100 46 100 40. 32.0 1e2 56 43 37 1e+02
```

The same data given as full matrix and using other units:

B.2 November 2011

```
1 (XY,4,KEV,EN)

2 597 797 898 906

3 (Z,16,NO-DIM,COR)

4 1 .46 .40 .56

5 .46 1 .32 .43

6 .40 .32 1 .37

7 .56 .43 .37 1
```

In the cases where we need to specify some additional information about matrix, "specification" part of the data type can be used. For example, fractional correlation matrices for different uncertainties and full correlation matrix can be coded as:

```
(ZP, 45, PER-CENT, COR: MONIT-ERR)
(ZP, 45, PER-CENT, COR: ERR-4)
(Z, 45, PER-CENT, COR: ERR-T)
```

Example:

```
REACTION
           ((90-TH-232(N,F),SIG)/(92-U-235(N,F),SIG))
ERR-ANALYS (ERR-T,,P) Total uncertainty
           (ERR-1,,F) Number of U-235 atoms (1.47\%)
           (ERR-2,,F) Number of Th-232 atoms (1.64%)
           (ERR-3,,0.9) Fission rate ration (<0.9%)
           (ERR-4,,0.3) Correction factor (<0.3%)
COVARIANCE
            (COR, ERR-T, PER-CENT) Macro correlation coefficients
              100
               87 100
              86 87 100
              87 87 87 100
ENDBIB
COMMON
ERR-1
          ERR-2
PER-CENT PER-CENT
           1.64
1.47
ENDCOMMON
DATA
          DATA
                   ERR-T
EN
         NO-DIM
                   PER-CENT
MEV
         0.150
 13.47
                     2.41
 14.00
          0.158
                      2.38
 14.46 0.166
                      2.37
 14.89
           0.181
                      2.38
ENDDATA
```

2. Reaction-reaction correlations

Some EXFOR Entries describe correlations between data of different reactions stored in different Subentries. Such cases need another type of independent variable – different from array with real numbers as we have for description of energy grid. We need more general X and Y arrays, namely - text array, i.e. indexed text describing, for example, reactions or reaction-ratios.

```
1 (XY,6,N,REACTION)
2 N REACTION
3 1 (13-AL-27(N,A)11-NA-24,,SIG,,FIS)
4 2 (12-MG-24(N,P)11-NA-24,,SIG,,FIS)
```

August 2015 B.3

```
5 3 (22-TI-46(N,P)21-SC-46,,SIG,,FIS)
6 4 (22-TI-47(N,P)21-SC-47,,SIG,,FIS)
7 5 (22-TI-48(N,P)21-SC-48,,SIG,,FIS)
8 6 (26-FE-54(N,P)25-MN-54,,SIG,,FIS)
```

Line-1. In the code (XY, 6, N, Reaction) - N is used as indication that following array will contain text lines instead of real numbers.

Line-2. This is free text.

Lines 3 to 8. Every line contains index (i from 1 to 6) and Text to fill in text array X[i]=Text. Reading program should scan lines expecting leading integer number from 1 to 6 and interpret it as next element of the text array. Other lines (including line-2) should be considered as comments (really free-text).

```
Example:
                       20101112
SUBENT
             01230001
BIB
MONITOR
          (13-AL-27 (N, A) 11-NA-24, , SIG, , FIS)
COVARIANCE
          (XY, 3, N, REACTION)
            N REACTION
            1 (13-AL-27(N,A)11-NA-24,,SIG,,FIS)
            2 (13-AL-27(N,P)12-MG-27,,SIG,,FIS)
            3 (49-IN-115(N,INL)49-IN-115-M,,SIG,,FIS)
           (Z, 6, PER-CENT, COR)
            100
             74 100
             65 73 100
ENDBIB
NOCOMMON
ENDSUBENT
SUBENT
             01230002
                       20101112
BTB
        (13-AL-27(N,P)12-MG-27,SIG,FIS)
REACTION
ENDBIB
NOCOMMON
DATA
                  ERR-T
KT-DUMMY DATA
                             MONIT
                                       MONIT-ERR
                   MB
MEV
        MB
                             MB
                                       MB
                              0.706
         3.810
                    0.209
                                        0.028
1.32
ENDDATA
ENDSUBENT
SUBENT
           01230003 20101112
BIB
REACTION (49-IN-115(N, INL) 49-IN-115-M, SIG, FIS)
ENDBIB
NOCOMMON
DATA
KT-DUMMY DATA
                    ERR-T
                              MONIT
                                         MONIT-ERR
MEV
                    MB
1.32
         189.5 11.5
                             0.706
                                        0.028
ENDDATA
ENDSUBENT
```

November 2011

3. Correlations of the Legendre coefficients

This type of correlations can be described with independent variable (number of the coefficient) in integer array and data type specification indicating incident energy:

```
(XY, 6, NO-DIM, NUMBER)
0 1 2 3 4 5
(Z,21, PER-CENT, COR:EN=13.33 MEV)
1234567
                                100
                                   51 100
60 57
                                         57 100
                                         50 57 100
43 62 46 100
8
                             4
                                   31
                                   33
```

```
Example:
REACTION
           (26-FE-56(N,EL)26-FE-56,DA,,LEG/RSL)
COVARIANCE (XY, 4, NO-DIM, NUMBER)
            0 1 2 3
           (Z, 10, PER-CENT, COR: EN=8.MEV)
            100
             43 100
             40 83 100
             41 82 86 100
           (Z, 10, PER-CENT, COR: EN=9.MEV)
            100
             40 100
             41 80 100
             44 78 83 100
ENDBIB
NOCOMMON
                      3
                                 0
DATA
                      5
                                 6
ΕN
           NUMBER-CM DATA-CM
                                 ERR-T
MEV
           NO-DIM
                      NO-DIM
                                  PER-CENT
 8.
                       0.1919
                                    6.04
           1.
            2.
                                    9.25
 8.
                       0.1093
                                   21.18
 8.
            3.
                       0.0378
                                    5.59
 9.
            1.
                       0.2314
 9.
            2.
                       0.1092
                                   10.02
 9.
            3.
                       0.0284
                                   30.12
ENDDATA
```

August 2015 B.5 (Blank page)

B.6 November 2011

Appendix C

GLOSSARY

This glossary includes definitions of terms used in this manual, listed alphabetically.

- **BIB information**: the information presented in the BIB section which includes bibliographic, descriptive and administrative information.
- Centre identification character: A character which identifies the originating centre and type of data; used as the first character in the exchange file identification and in the accession number (and subaccession number).
- **Common data**: data common to a whole work or sub-work, which is presented in the COMMON section of a subentry.
- **Data heading**: a keyword defining the content of a data field in the COMMON or DATA section.
- **Data set**: the data for a given subentry (sub-work); includes the common data and data table for the subentry along with the common data for subentry 001.
- **Data table**: the information given in the DATA section of a subentry.
- **Data unit**: a keyword defining the units for the data presented in a data field in the COMMON or DATA section.
- **Exchange file**: a file used to transmit data exchanged in the EXFOR format among data centres.
- **Exchange format**: format used for the exchange of nuclear reaction data; *i.e.*, the EXFOR format.
- **Field heading**: the 11-column heading to a data field which contains the data heading plus, perhaps, pointer.
- **General quantity modifier**: modifier codes which may be added to any REACTION string given in Dictionary 36, *e.g.*, MXW, REL.
- **Information identifier**: a keyword defining the content of a record in the BIB section.

January 2011 C.1

Record identification: information given in columns 67-79 on every record in a transmission file which uniquely identifies the record.

System identifier: a keyword defining a unit (section) of an transmission file, *e.g.*, ENTRY, BIB, NODATA.

Transmission (TRANS) file: same as Exchange file

C.2 January 2011

Nuclear Data Section
International Atomic Energy Agency
P.O. Box 100
A-1400 Vienna
Austria

e-mail: nds.contact-point@iaea.org fax: (43-1)26007 telephone: (43-1)2600-21710 web: http://www-nds.iaea.org/